



avanté

Choose from 4 standard-width and 3 8ft-wide Elddis Avanté models.



affinity

Choose from 4 single-axle **Elddis Affinity models.**



crusader

Choose from 2 single-axle and 3 twin-axle Elddis Crusader models.

INTRODUCING THE **ALL-NEW TOURING** CARAVAN RANGE

2020 SEASON

Whether you opt for the 8ft-wide super-tourers or standardwidth Avanté, you will appreciate the comprehensive specification, on-trend styling and practical features!

The **Affinity** range is synonymous with sophisticated style and delightful detail. Every Affinity model boasts Alde central heating and copious specification, yet weighs in at less than 1500kgs. Never has so much been wrapped up in such a lightweight package!

Crusaders are caravans for connoisseurs, with class leading specification, craftsman-built cabinetry and a general sense of grandeur. Crusader boasts both beauty and brains, with a wealth of clever practicalities as well as head-turning good looks!



avanté

15	Overview	

Key Features

Technology

Interior Options

Layout Options

affinity

Key Features

Technology

Interior Options

Layout Options

crusader

Overview

Key Features

Technology

Interior Options

Layout Options

Community

SoLiD Construction



MODERN. LIGHTWEIGHT. VERSATILE.



The multi-award winning Avanté is a modern and contemporary touring caravan, comprehensively providing everything you need in a lightweight and versatile range, featuring totally unique layouts that you simply won't find anywhere else.



KEY FEATURES

- >> Range includes standard-width and 8ft-wide layouts
- >> 6'5" Headroom
- >> Black gloss enamelled oven, grill and dual-fuel hob with spark ignition and 800W electric hotplate, 3 gas burners with smoked glass lid
- Domestic style fridge freezer with large storage capacity (single-axle 110L, 8ft wide twin-axle 155L)
- >> 800W Microwave, fully ventilated with isolation switch
- >> Teleco Teleplus X2/39U directional aerial
- AL-KO galvanised steel chassis with AL-KO AKS 3004 stabiliser and ATC Trailer Control System
- >> GRP underskin to caravan floor providing a water resistant barrier
- Spare wheel and underslung carrier
- >> Fully protected mains electric system with up to seven 230V sockets
- Stunning panoramic Sky-Scape sunroof giving
 Removable luxurious loose fit Stainclear natural light to the front dinette
 - All Avanté caravans are built with fully-bonded SoLiD Construction

- Wide front panel and locker, with streamlined styling, inset decals and grab handles
- >> Three opening double glazed windows
- >> Large gas locker door with dual gas struts and large universal gas bottle storage
- >> Exclusive Tardis sports alloy wheels
- ABS rear panel with streamlined integrated rear light cluster & LED high level brake light
- >> Noce Ampere craftsman built cabinetry with handcrafted dove-tailed drawers, 'Quiet-Close' overhead lockers with positive locking
- >> Contemporary interior design and luxurious Juniper ActivCare upholstery
- >> Whale Expanse dual-fuel underslung 8L water heater
- Highflow submersible pump with Whale IC intelligent controller and inline filter
- >> Boutique washbowl basin with click-clack plug and swan-neck mixer tap
- carpet in Bellagio in Dovetail



CompleteHeat Whale 4.3kW dual-fuel space saving heating - fast, powerful and efficient, runs on gas and/or electric with quiet nightime setting

NEW FEATURES

2020 SEASON

- Midi Heki tilting panoramic rooflight with pleated blind and separate fly-screen
- Pioneer radio compatible with iPhone and Android. Includes USB input. Advanced remote control app (your smartphone becomes the RC) and anti-theft detachable panel. Spotify and Apple music compatible
- 'Easy-Slide' Chariot sockets to exterior
- New graphics
- Kitchen locker doors with concealed catches
- Durable Anthracite contemporary weathered metal-effect worktops with Taupe Grey bathroom unit tops
- Juniper interior design with ActivCare hi-performance wipe-clean upholstery
- Hypnos mattress upgrade available on all fixed bed layouts













Avanté 550



SMART. STYLISH. SPORTY.

The Whale heating in the Avanté range is underslung creating even more storage space within the caravan.

Super-efficient and easy to use, it warms even the largest models in no time. Using both gas and electric, you'll be enjoying a hot shower in just 10 minutes!

Other practical technology includes ActivCare upholstery for optimum comfort with wipe-clean fabric inside and super-tough 'StrongLite' aluminium exterior.



All Avanté caravans are built with fully-bonded SoLiD Construction

10 / TEN YEAR WATER INGRESS & BODY INTEGRITY WARRANTY

All Avanté caravans come with 10 Year Water Ingress & Body Integrity Warranty



avanté

CompleteHeat

Adaptive and intuitive, the all-new CompleteHeat system by Whale is ultra-powerful, giving instant results.













More Technology Features

- >> Whale iVan® touchscreen intuitive control panel easy to use and pre-programme, with at-a-glance status reports
- >> Highflow submersible pump with Whale IC intelligent controller and inline filter - turns the pump off when the water runs out
- >> Revolutionary 'StrongLite' high-strength aluminium one-piece sides. Up to 40% stronger and 30% lighter
- Balanced wheels for even wear and better fuel consumption
- >> 100% LED interior lighting, saving up to 80% battery consumption
- All vehicles are individually CRIS registered with a concealed security data chip













Standard: Juniper Fabric upholstery

(with optional wraparound seating)

PRETTY. PRACTICAL. PROTECTED.

Change the look and feel of your Avanté with a choice of interior soft furnishings.

The Juniper upholstery is standard on the Avanté range and is supplied with 4x co-ordinating scatter cushions and 2x armrest cushions as standard.

Alternatively, you can opt for fabric schemes from our other Elddis caravan ranges in your Avanté. Whichever fabric you choose, you can also opt for wraparound seating in the front lounge. This option allows you to keep the chest of drawers, so you can switch up the layout as you like! (exc. L-shape 454)



ActivCare® Technology

All fabric ranges benefit from ActivCare premium quality stain free technology.



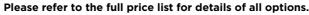














MODERN. LIGHTWEIGHT. VERSATILE.

Choose from 7 exceptional Avanté models, all available from your nearest approved Elddis Caravan Retailer.



Detailed **360 Tours** of every model online now www.elddis.co.uk



Find your perfect caravan and **Get The Best Deal** at **www.elddis.co.uk**



The Avanté 454 is a brand-new model for 2020 Season.

The bright and spacious L-shaped lounge is designed for total relaxation. Pop up the table and you're all set for dinner or entertaining family and friends.



The Avanté 550 is a great lightweight island bed single-axle model.

This model features a separate bathroom and shower cubicle amidships, which can be sectioned off to create en-suite facilities.

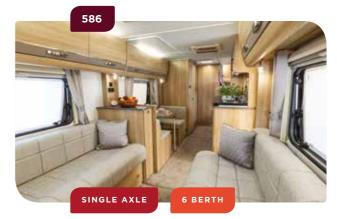






The Avanté 554 is a hugely popular single-axle layout with retractable transverse island bed and rear bathroom.

The Avanté 554 features a beautifully stylish and spacious end-bathroom / dressing area.



The Avanté 586 will really appeal to families.

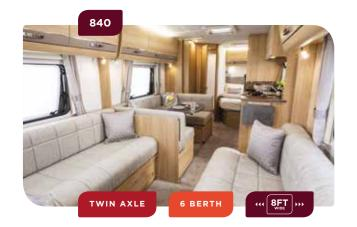
The rear of the caravan boasts fixed bunk beds. Opposite the family kitchen you'll find a side dinette which converts to a single bed with lift-up bunk. And up-front the large lounge area converts to a supersize double at night.





10 www.elddis.co.uk uww.elddis.co.uk

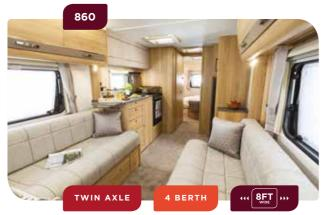
avanté



The 840 layout is highly versatile and incredibly spacious. The U-shaped dinette converts to a double bed at night and the huge front lounge makes an enormous bed, too.


The rear 'French' double bed completes the hat-trick, whilst a family-sized bathroom and kitchen provide all mod-cons.





The 860 layout features a bright and airy rear bedroom, with transverse retractable bed.

The bedroom is separated from the vast living area by the shower room and vanity - which can be used either as a couple's en-suite or a family bathroom.





The 868 layout is brand-new for 2020 Season.

The rear of the caravan is dedicated to sleeping soundly with a fixed 'French' double bed and two spacious bunk 'pods'.

The bathroom and separate shower close from both the rear bedroom and front of van - creating en-suite flexibility. The front lounge also transforms into a large double bed.











LAYOUT OPTIONS

8ft wide Avanté models offer unparalleled space and unique layouts, making the most of the extra space in every way!





SOPHISTICATED. LUXURIOUS. LIGHTWEIGHT.



The multi-award-winning Affinity is an exciting and unique range of lightweight, luxury touring caravans – all with Alde's central heating system, Sky-Scape panoramic sunroof – yet all weighing in at less than 1500kgs MTPLM!



KEY FEATURES

- >> Retractable bed to 554 and 550, creating a comfortable daybed and 400mm additional floorspace during the day
- >> 6'5" Headroom
- >> Stunning panoramic Sky-Scape sunroof giving natural light to the front dinette, includes pleated night blind
- >> 1400x440 Large Heki Lux Stargazer rooflight incorporating pleated blind and fly-screen
- >> Black gloss oven, grill and dual-fuel hob with spark ignition and 800W electric hotplate
- >> Linear Stainless Steel sink, with flush-fit removable sink cover/chopping board & drainer
- >> Teleco Teleplus X2/39U directional aerial
- >> External satellite point, 12V outlet with solar panel connectivity
- GRP underskin to caravan floor providing a water resistant barrier
- >> LCD display control panel, monitors battery levels
- >> 100% LED interior lighting, saving up to 80% battery consumption

All Affinity caravans are built with fully-bonded SoLiD Construction

- >> Exterior access locker door with 230V socket
- Alarm system with PIR (Passive Infra-Red) and leg sensor
- Balanced wheels for even wear and better fuel consumption
- >> Wide front panel and locker, with streamlined styling, inset decals and grab handles
- >> Three opening double glazed windows
- ABS rear panel with streamlined integrated rear light cluster and LED high level brake
- >> Exclusive Tardis sports alloy wheels
- >> Luxurious Cassino Ash craftsman built cabinetry with 24mm class-leading 'Quiet-Close' locker construction and storage
- >> Ecocamel Orbit water-saving Halo shower head with built-in Aircore Technology
- >> Boutique washbowl basin with click-clack plug and swan-neck mixer tap
- >> Removable luxurious loose fit Stainclear carpet in Bellagio in Dovetail





Midi Heki in bedroom

NEW FEATURES

2020 SEASON

- External gas barbecue point with new 'Easy-Slide' chariot-style socket
- Pioneer radio compatible with iPhone and Android. Includes USB input, Advanced Remote Control app (your smartphone becomes the RC) and anti-theft detachable panel. Spotify and Apple music compatible
- New graphics and Kromex badges
- Kitchen locker doors with concealed catches
- **Durable Taupe Grey smooth-finish** worktops and co-ordinating Taupe Grey bathroom unit tops
- Pearl interior design with ActivCare hi-performance wipe-clean upholstery
- Hypnos mattress upgrade available on all fixed bed layouts















Affinity 574

STYLISH. SOPHISTICATED. SLEEK.

The Alde 24hr programmable central heating in the Affinity range ensures the perfect temperature, all year round.

Hot showers are assured, of course, and they go further with the water-saving Ecocamel Orbit shower. Our mattresses and seating give the ultimate support, whether lounging or sleeping and ActivCare fabric keeps your Affinity looking as good as new, as any spills simply wipe clean with water.



All Affinity caravans are built with fully-bonded SoLiD Construction

10 / TEN YEAR WATER INGRESS & BODY INTEGRITY WARRANTY

All Affinity caravans come with 10 Year Water Ingress & Body Integrity Warranty



affinity



- >> Improved Alde 24hr multi-programmable central and water heating system. Runs on gas, electric (up to 3.15kW) or both with new easy-to-use LCD touchscreen control with night-time display setting. Now with automotive-standard Glycol G13 antifreeze coolant
- Alde Load Monitor (allows you to programme the max 230V current to prevent you exceeding the site's electrical capacity)
- >> Grade III Thermal Insulation for year-round use

More Technology Features

- AL-KO galvanised steel chassis with AL-KO AKS 3004 stabiliser and ATC Trailer Control System for smooth towing performance and exceptional stability. The AL-KO system comes with shock absorbers and receiver for optional AL-KO wheel locks, plus AL-KO Euro overrun device with 2-way assisted handbrake
- >> Highflow submersible pump with intelligent controller and inline filer - turns the pump off when the water runs out
- All vehicles are individually CRIS registered with a concealed security data chip













TAILORED. INVITING. HOMELY.

Change the look and feel of your Affinity with a choice of interior soft furnishings.

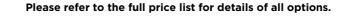
The Pearl upholstery is standard on the Affinity range and is supplied with 4x co-ordinating scatter cushions and 4x armrest cushions as standard.

Alternatively, you can opt for fabric schemes from our other Elddis caravan ranges in your Affinity. Whichever fabric you choose, you can also opt for wraparound seating in the front lounge. This option allows you to keep the chest of drawers, so you can switch up the layout as you like!




ActivCare® Technology

All fabric ranges benefit from ActivCare premium quality stain free technology.

















REFINED. LUXURIOUS. LIGHTWEIGHT.

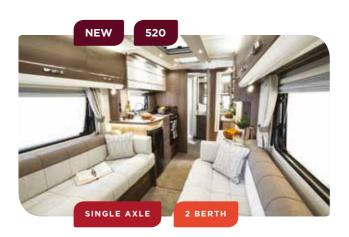
Choose from 4 exceptional Affinity models, all available from your nearest approved Elddis Caravan Retailer.



Detailed **360 Tours** of every model online now **www.elddis.co.uk**



Find your perfect caravan and **Get The Best Deal** at **www.elddis.co.uk**

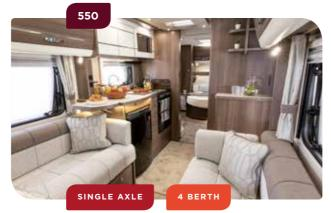


The Affinity 520 is brand-new for 2020 Season.

Designed for two, the front lounge can be used as two single beds or made up as a super-size double.

Amidships is a beautifully spacious kitchen with sideboard and further storage. The rear boasts one of our most spacious bathrooms yet, with separate shower cubicle, dressing area and copious wardrobe and storage space.

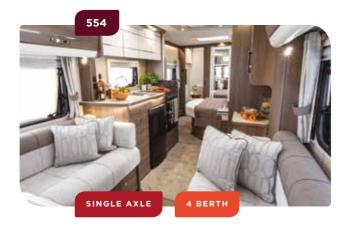




Always popular, this classic island bed layout continues in the 2020 Season.

With the bathroom located amidships creating an en-suite style room the Affinity 550 looks and feels luxurious. The island bed retracts in daytime mode and is flanked by wardrobes and windows either side.

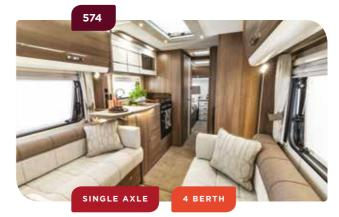




A best-selling layout, this transverse island bed model benefits from a full-width rear bathroom.

Creating a bright open feel accentuated by the Sky-Scape panoramic front window and Stargazer rooflight, it's easy to appreciate the 554's appeal.





With super-comfortable beds at the rear and a central bathroom, this layout works equally well for couples, families or those who like the option of travelling with friends!

The bathroom can be sectioned off to create a couple's en-suite or a family bathroom - the best of both worlds!



www.elddis.co.uk 21



INNOVATIVE. INSPIRING. DISCERNING.



The Crusader range offers 5* luxury with style and specification to leave the competition standing. Boasting innovation in every detail and offering unique and high level specification as standard, Crusader is the first and only choice for all serious caravan connoisseurs!



KEY FEATURES

- Aero Privacy flush-fit double-glazed side windows with night ventilation position, pleated blinds and fly-screens
- >> 6'5" Headroom
- Multi-speed omnivent (extracts and blows air)
- >> Large domestic style fridge freezer (155L twin-axle models and 110L single-axle models)
- >> Black gloss oven, grill and dual-fuel hob with spark ignition and 800W electric hotplate
- >> Teleco Teleplus X2/39U directional aerial
- >> External satellite point, 12V outlet with solar panel connectivity, aerial point and 230V external socket
- >> AL-KO chassis with AKS 3004 stabiliser, Euro overrun device and ATC Trailer Control System
- >> Revolutionary 'StrongLite' high-strength aluminium one-piece sides in Champagne Gold. Up to 40% stronger and 30% lighter
- >> 40L Onboard water tank giving 80L of continuous water supply (using water source auto changeover)
- All Crusader caravans are built with fully-bonded SoLiD Construction

- AL-KO Diamond standard secure wheel lock (single-axle models include one wheel lock, twin-axle models include two wheel locks and an AL-KO side mounted jack)
- >> TRACKER® Thatcham Cat 7 approved tracker (includes 12 months subscription)
- >> Balanced wheels for even wear and better fuel consumption
- Stunning panoramic Sky-Scape sunroof giving natural light to the front dinette, includes pleated night blind
- >> Exclusive Tardis sports alloy wheels with wheel spats
- Drop down clothes airer/dryer in shower cubicles (excl. Aurora)
- Ecocamel Orbit water-saving Halo showerhead with built-in Aircore Technology
- Highflow submersible pump with intelligent controller and inline filter
- 'Quiet-Close 'wardrobes and automatic light
- Polished Chrome-effect furniture handles with new concealed positive locking throughout

- Improved Alde 24hr multi-programmable central and water heating system. Now with automotivestandard Glycol G13 antifreeze coolant
- Improved lighting system throughout
- Midi Heki in bedroom

NEW FEATURES

2020 SEASON


- 1400x400 large Heki Lux Stargazer rooflight
- External gas barbecue point with new 'Easy-Slide' chariot-style socket
- Pearlescent feature kitchen splashback in acrylic
- Pioneer radio compatible with iPhone and Android. Includes USB input, Advanced Remote Control app (your smartphone becomes the RC) and anti-theft detachable panel. Spotify and Apple music compatible
- Acacia interior design with ActivCare PetFriendly upholstery with hi-performance, lightweight construction and wipe-clean, anti-snag fabric
- Hypnos mattress upgrade available on all fixed bed layouts

















CONSIDERED. CLASS-LEADING. INNOVATIVE.

Crusader boasts a huge array of specification that is not just stylish - but smart, too! Alde programmable central heating - with a handy Load Limiter so you'll never 'trip out', on-board water tanks and home-from-home facilities.

The interior design not only looks fabulous, it is also family and petfriendly, so you can keep your Crusader clean, even if they aren't!



All Crusader caravans are built with fully-bonded SoLiD Construction 10 / TEN YEAR WATER INGRESS & BODY INTEGRITY WARRANTY

All Crusader caravans come with 10 Year Water Ingress & Body Integrity Warranty



© crusader



- >> Improved Alde 24hr multi-programmable central and water heating system. Now with automotive-standard Glycol G13 antifreeze coolant
- Alde Load Monitor (allows you to programme the max 230V current to prevent you exceeding the site's electrical capacity)
- >> Grade III Thermal Insulation for year-round use

More Technology Features

- TRACKER® Thatcham Cat 7 approved tracker (includes first 12 months subscription)
- All vehicles are individually CRIS registered with a concealed security data chip
- >> LCD display control panel, monitors battery and water levels
- Aquasource waterline for direct connection to mains supply
- Balanced wheels for even wear and better fuel consumption













SUMPTUOUS. SUPPORTIVE. STYLISH.

Change the look and feel of your Crusader with a choice of interior soft furnishings.

The Acacia upholstery is standard on the Crusader range and is supplied with 4x co-ordinating scatter cushions and 4x armrest cushions as standard.

Alternatively, you can opt for fabric schemes from our other Elddis caravan ranges in your Crusader. Whichever fabric you choose, you can also opt for wraparound seating in the front lounge. This option allows you to keep the chest of drawers, so you can switch up the layout as you like!



ActivCare® Technology

All fabric ranges benefit from ActivCare premium quality stain free technology.



PetFriendly Technology

Crusader's standard Acacia fabric is also designed to be PetFriendly. Fabric has anti-allergen technology and is anti-snag - keeping your Crusader looking its best!













Please refer to the full price list for details of all options.



INNOVATIVE. INSPIRING. DISCERNING.

Choose from 5 exceptional Crusader models
- all available from your nearest approved
Elddis Caravan Retailer.



Detailed **360 Tours** of every model online now **www.elddis.co.uk**



Find your perfect caravan and **Get The Best Deal** at www.elddis.co.uk



The Crusader Aurora is a single-axle model with retractable island bed.

This model features a separate bathroom and shower cubicle amidships which can be sectioned off to create en-suite facilities or a family bathroom – depending on your needs.



The Crusader Mistral is a single-axle model with retractable transverse bed.

It also boasts a luxurious end bathroom to the rear. A popular option for couples and families alike.







The Crusader Storm is a twin-axle model with retractable transverse bed.

With a luxurious end bathroom to the rear, this model is a superb and spacious option for couples and families alike.



An exciting twin-axle layout, the Crusader Supercyclone boasts a superbly comfortable twin bedroom at the rear with a centrally located bathroom.

The bathroom can be used as an en-suite or as a family bathroom. This flexible layout will appeal to both couples and families – with a bright, airy lounge which will be enjoyed by all!



This Crusader Zephyr is a twin-axle model with retractable transverse bed at the rear and superbly spacious lounge up-front.

Separated by luxurious washroom and shower room amidships. This central area can be closed off from both the bedroom and from the living area, creating a true en-suite layout. A flexible option for couples and families alike.







www.elddis.co.uk 29

COMMUNITY

EXPLORE THE WORLD. FEEL THE THRILLS. SHARE THE JOY.

For all the latest Elddis news, views, videos, reviews and holiday inspiration follow us on **Social Media and visit our HUB:**

- **f** @ElddisCompassBuccaneerXplore
- - @elddis_compass_buccaneerxplore
- www.elddis.co.uk/hub






























THE MOST ADVANCED TECHNOLOGY USED IN TOURING CARAVAN ENGINEERING.



SoLiD Construction means our caravans offer industry leading integrity and rigidity.



LIGHT

Fully bonded construction enables lighter vehicles which improves fuel consumption.




DRY

Waterproof joints and 95% fewer exterior screws create an impenetrable water barrier.

The first and only fully-bonded construction system for touring caravans. SoLiD Construction uses a chemical bonding process which is used in Formula 1, aircraft and marine construction.

Find out more by visiting www.elddis.co.uk/solid



OUR SUPPLIERS









































Every one of our leisure vehicles proudly carries the NCC approved badge of quality. Elddis, Compass, Xplore and Buccaneer are trademarks of Erwin Hymer Group UK Ltd. Company Registration No. 02433663 England & Wales.

This brochure does not constitute an offer by Erwin Hymer Group UK Ltd. Erwin Hymer Group UK Ltd reserves the right to, and does alter from time to time, technical specifications, prices and model ranges as materials, model improvements and of purchase from new). Full Terms and Conditions, including service intervals and exclusions can be found on the Elddis website www.elddis.co.uk or by telephoning Erwin Hymer Group UK Ltd Customer Care Team.



THIS ISN'T THE END... IT'S THE BEGINNING OF A BRAND NEW ADVENTURE!

Choose Elddis and you join a growing community of caravanning friends. Join in and share your news, views and tips on one (or all!) of our Social Media channels.

#FunStartsHere



@_Elddis_



@Elddis Compass Buccaneer X plore



@elddis_compass_buccaneerxplore



www.elddis.co.uk/hub



