



INTRODUCING THE XPLORE 2020 RANGE

Built on the very same production line as sister-brands Elddis, Compass and flagship Buccaneer, with the same state-of-the-art technology and detailed craftsmanship, Xplore offers a truly unbeatable package.

Whilst boasting competitive specification, Xplore remains super-lightweight and exceptionally easy-to-tow. Built with SoLiD Construction yet priced to compete with the used caravan market, the new Xplore range is, quite simply, unbeatable!

Choose from 4 exciting Xplore models...

Xplore

- Overview
- **Key Features**
- Technology
- **Design Options Layout Options**
- Community
- SoLiD Construction





MODERN. LIGHTWEIGHT. AFFORDABLE.

Xplore

Xplore is one of the most innovative lightweight value caravan ranges available today. Every model is compact, yet the Xplore's diminutive size belies the spacious and ingenious storage within. With style and specification challenging its 'budget' price tag, Xplore offers a fresh alternative to buying used!



KEY FEATURES

- 6'5" Headroom
- >> Retractable bed to 554, creating a comfortable daybed and 400mm additional floorspace during the day
- >> Whale Duo Control combination controller
- Combination oven and grill
- Domestic style curved-door fridge freezer with large storage capacity up to 110L
- >> Black gloss enamelled 3-burner gas hob including high-speed multi-function burner
- Black gloss enamelled sink with glass lid creating additional work surface and removable drainer
- >> Teleco Teleplus X2/39U directional aerial
- AL-KO galvanised steel chassis with Euro axle and AL-KO Euro overrun device with two-way assisted handbrake
- >> GRP underskin to caravan floor providing a water resistant barrier
- >> Fully protected mains electric system with up to six 230V sockets
- All Xplore caravans are built with fully-bonded SoLiD Construction

- >> LED reading lights
- >> Balanced wheels for even wear and better fuel consumption
- >> Full height, high gloss, stone chip resistant front panel (lightweight composite) with single panoramic opening window
- >> Full height high gloss rear panel with road
- Extra large gas locker compartment for 2 gas bottles, with fitted gas regulator
- Noce Ampere craftsman built cabinetry with traditional dove-tailed drawers, curved 'Quiet-Close' overhead lockers with positive locking
- >> Rapid heat-up 8L Whale water heater
- >> Fully lined shower cubicle (excl. 304)
- Domestic style bathroom door with high quality privacy lock
- >> Chrome-effect bathroom accessories, plus additional towel hooks
- Reinforced step-on hitch cover making windows easier to clean





- weathered metal-effect worktops throughout with Taupe Grey bathroom unit tops
- Midi Heki 700x500 (excl. 304)
- 'Easy-Slide' Chariot-style sockets to exterior
- Hypnos mattress upgrade (available on fixed bed Xplore 554)















SIMPLE. EFFECTIVE. EFFICIENT.

Simple, yet highly-effective Whale heating and hot water systems ensure the Xplore is suitable for year-round use, with certified Grade III Thermal Insulation.

The heating system is underslung, so there's no compromise on interior storage space either. Other practical technologies include ActivCare protected, hi-performance upholstery for optimum comfort at all times.



All Xplore caravans are built with fully-bonded SoLiD Construction



All Xplore caravans come with 10 Year Water Ingress & Body Integrity Warranty



Xplore

Technology Features


- AL-KO Euro axle with overrun device and two-way assisted handbrake
- >> Space-saving Whale heating runs on gas and electric with quiet night-time setting - internally ducted heating throughout including bathrooms
- Rapid heat-up 8L Whale water heater
- >> Highflow submersible pump with intelligent controller and inline filter - turns the pump off when the water runs out
- >> Revolutionary 'StrongLite' high-strength aluminium one-piece sides. Up to 40% stronger and 30% lighter
- >> Grade III Thermal Insulation for year-round use
- All vehicles are individually CRIS registered with a concealed security data chip
- Balanced wheels for even wear and better fuel consumption
- >> LED lighting system for improved ambience and reduced power consumption











PRETTY. PRACTICAL. PROTECTED.

Change the look and feel of your Xplore with a choice of interior soft furnishings.

The Prism upholstery is standard on the Xplore range and is supplied with 2x co-ordinating scatter cushions and 2x arm rest cushions as standard.

Alternatively, you can opt for fabric schemes from our Elddis Avanté and Compass Casita ranges in your Xplore. Whichever fabric you choose, you can also opt for wraparound seating in the front lounge. This option allows you to keep the chest of drawers, so you can switch up the layout as you like! (exc. L-Shape 304)



ActivCare® Technology

All fabric ranges benefit from ActivCare premium quality stain-free technology.



















APPEALING. EXCITING. AFFORDABLE.

Choose from 4 exceptional Xplore models, all available from your nearest approved Xplore Caravan Retailer.



Detailed **360 Tours** of every model online now **www.elddis.co.uk**



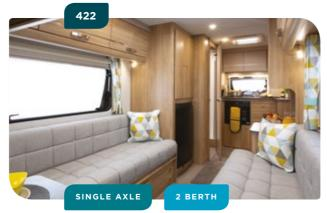
Find your perfect caravan and **Get The Best Deal** at www.elddis.co.uk



Diminutive in size, the Xplore 304 still boasts plentiful specification and storage thanks to its innovative underslung heating.

Equally popular as a 2 or 4 berth, the neat little 304 is a consistent best-seller!





A deceptively spacious 2 berth model. Lightweight and easy to tow, yet tardis-like inside!

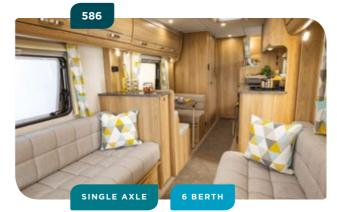
The roomy lounge converts into a large double bed, with a fully equipped side-bathroom and a beautifully lit kitchen and dresser spanning the rear of this nifty model.





Our most popular layout, in its lightest form - the Xplore 554.

The Xplore 554 benefits from a large and comfy retractable transverse island bed, with a well-equipped bathroom spanning the full width at the rear. The bright airy lounge has bags of appeal too, providing a double bed at night.



Our family 6 berth with bunk beds, side dinette and large front lounge, kitchen diner, plus family-sized bathroom.

You'll be amazed that this 6 berth caravan weighs so very little!





10 www.elddis.co.uk 11

COMMUNITY

EXPLORE THE WORLD. FEEL THE THRILLS. SHARE THE JOY.

For all the latest Xplore news, views, videos, reviews and holiday inspiration follow us on **Social Media and visit our HUB:**

- @ElddisCompassBuccaneerXplore
- @_Elddis_
 - @elddis_compass_buccaneerxplore
- www.elddis.co.uk/hub





























THE MOST ADVANCED TECHNOLOGY USED IN TOURING CARAVAN ENGINEERING.



STRONG

SoLiD Construction means our caravans offer industry leading integrity and rigidity.



LIGHT

Fully bonded construction enables lighter vehicles which improves fuel consumption.




DR

Waterproof joints and 95% fewer exterior screws create an impenetrable water barrier.

The first and only fully-bonded construction system for touring caravans. SoLiD Construction uses a chemical bonding process which is used in Formula 1, aircraft and marine construction.

Find out more by visiting www.elddis.co.uk/solid



OUR SUPPLIERS









































Every one of our leisure vehicles proudly carries the NCC approved badge of quality. Elddis, Compass, Xplore and Buccaneer are trademarks of Erwin Hymer Group UK Ltd. Company Registration No. 02433663 England & Wales.

conditions require, and can accept no responsibility for discrepancies between these and subsequent models shown. This brochure is for guidance purposes only. Please be sure to check our full current and technical specifications with your retaile before placing your order. Please note that Approved Retailers are not the agents of Erwin Hymer Group UK Ltd. Accordingly they have no authority to bind Erwin Hymer Group UK Ltd or to make any representation or undertaking whatsoever on behalf of Erwin Hymer Group UK Ltd. Props shown in this brochure are for photographic purposes only and are not included in the specification. Bed covers and additional scatter cushions shown are for demonstration purposes only, similar coordinating sets are available to purchase from your Erwin Hymer Group UK Ltd retailer. Elddis, Compass, Xplore and Buccaneer products are covered against water ingress damage for 10 years from the original date of purchase of a new product. The pplies to water ingress through any permanently sealed seam joints. If you purchase this vehicle as a used vehicle it may be possible to transfer the unexpired term of the warranty cover (up to a maximum of six years commencing at the original date of purchase from new). Full Terms and Conditions, including service intervals and exclusions can be found on the Elddis website www.elddis.co.uk or by telephoning Erwin Hymer Group UK Ltd Customer Care Team.



THIS ISN'T THE END... IT'S THE BEGINNING OF A BRAND NEW ADVENTURE!

Choose Xplore and you join a growing community of caravanning friends. Join in and share your news, views and tips on one (or all!) of our Social Media channels.

#FunStartsHere



@_Elddis_



@ElddisCompassBuccaneerXplore



@elddis_compass_buccaneerxplore



www.elddis.co.uk/hub



