







Welcome to Bailey, The Nation's Favourite.

We've been proudly hitting the road for over 70 years. Along the way, we've built hundreds of thousands of Bailey caravans and motorhomes, each of them made with one thing in mind: creating the perfect holiday.

So, no matter which of our models you choose for your home away from home; comfort, convenience and adventure are built into every one.

GO BAILEY! We can't wait to see you out there.



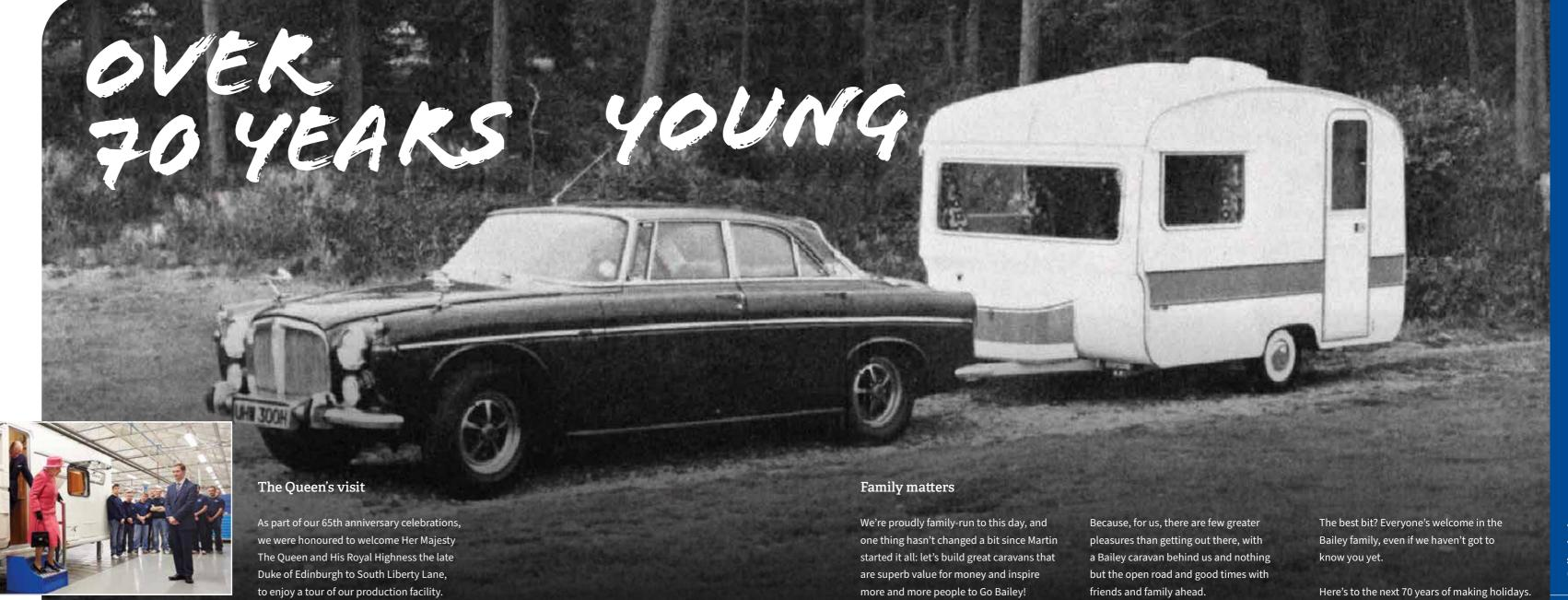
Contents

Bailey heritage	02
Build quality	04
alue standards	06
lade in Bristol	80
ested to the limit	10
hoose your layout	12
hoose your Bailey	14
ANGES	
Alicanto Grande	18
Pegasus Grande SE	30
Unicorn	42
Phoenix+	54
Discovery	64
RIMA accessories	76
Vhere to buy	78
Bailey Owners Club	79

Bailey by name...

The Bailey story started back in 1948, when Martin Bailey designed and built the very first Bailey caravan in his South Bristol garage. His caravans soon captured the nation's adventurous spirit, and Bailey grew into the thriving, family-run business it still is today.

We've come a long way since those early days, not least in the millions (and millions) of miles covered by people in their Bailey caravans all over the world. With over 70 years of experience behind us, we never stop considering how we can push the boundaries of engineering and innovation in everything we do. And, like you, we're always looking forward to our next adventure, of course...



What goes into The Nation's Favourite?

It all started with a simple question: "Is there a better way?" Leisure vehicle design and construction hadn't moved on very much for over 30 years, until we developed Alu-Tech and changed everything.

Alu-Tech is a completely new approach to bodyshell construction. Using a unique interlocking aluminium framework to clamp the body panels together, Bailey created a shell that was so much more robust and durable than anything else.

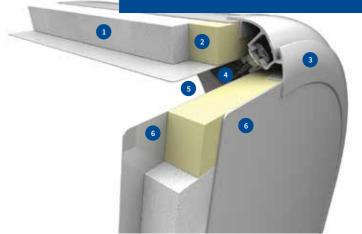
Greater protection against the elements comes from a significant reduction in the number of external joints and fixing points, along with using timber-free components in the upper bodyshell panels. Thicker, better-insulated panels, cloaked in impact resistant GRP (Glass Reinforced Plastic), hugely improve the thermal performance of the bodyshell, for genuine four-season performance. All this, with no increase in weight or cost.

Turns out, there is a better way.

*Terms and conditions apply.

Please visit baileyofbristol.co.uk/warranties-servicing for more information.

Since Alu-Tech first hit the road ten years ago, we've built more than 70,000 leisure vehicles using Alu-Tech technology.



- Polystyrene core
- 2 Composite plastic extrusion
- 3 Alu-Tech rail
- 4 Structural fixing bracket
- 5 Alu-Tech rail insulation
- 6 GRP (Glass Reinforced Plastic) outer and inner skin



3 year

transferable manufacturer's components warranty*

6 year

transferable bodyshell integrity warranty*



LIGHTWEIGHT DESIGN

Alu-Tech is 10% lighter than conventional construction methods making them accessible to a wider range of tow vehicles.

TIMBER-FREE PANEL CONSTRUCTION

Timber-free bodyshell panels are more resistant to the elements, enhancing their longevity.

CENTRALLY MOUNTED GAS LOCKER AND BATTERY BOX

Improved weight distribution enhances vehicle stability and reduces nose weights.

AL-KO CHASSIS AND STABILISER HITCH

Provides the best possible platform on which to build our caravans, by maximising on-the-road stability.



Internal fixings clamp the body panels together, producing a shell of unrivalled strength and rigidity.

PRE-WIRED FOR WIFI

Pre-wired for easy retailer fit of mobile WiFi system.

AERO-DYNAMIC PROFILE

Curved rear domes optimise air flow to improve safety and fuel economy.

MORE INTERIOR SPACE

Flat roof panel design creates more internal headroom (1.96m or 6'5").

GRP CLOAKED BODY SHELL

Glass reinforced plastic skin for greater impact resistance and superior thermal insulation.

MOTORMOVER FITMENT

Pre-wired at the factory for the fitment of an optional motormover by your Retailer (cost option).

SUPER-SAFE WHEEL ASSEMBLIES

Pre-balanced TUV tested alloy wheels and bespoke caravan tyres.

EVEN MORE INTERIOR SPACE

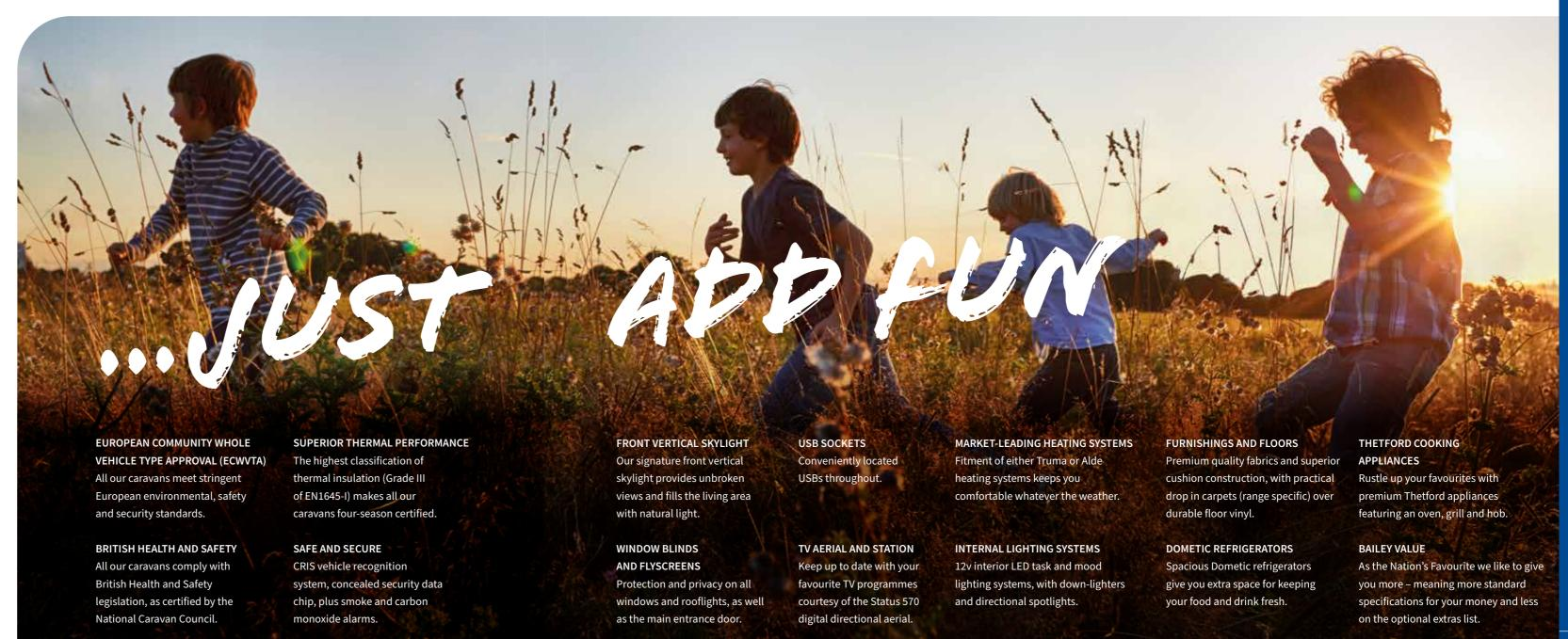
Single skin front and rear panels increase overall internal body lengths, allowing for longer front seats and fixed beds, and larger shower cubicles.

We believe in more

We build every Bailey caravan on one simple principle: with high specifications at superb value for money with no hidden extras.

Simply put, we believe in more – and know that it's the little things that go a long way. Comfort and convenience come as standard in every Bailey, but you'll also find a host of extra features to make you feel at home, wherever you choose to make it.

So it's not just your money that goes further. Our signature build quality means you and your Bailey do too.



Made in Bris

Made in Bristol

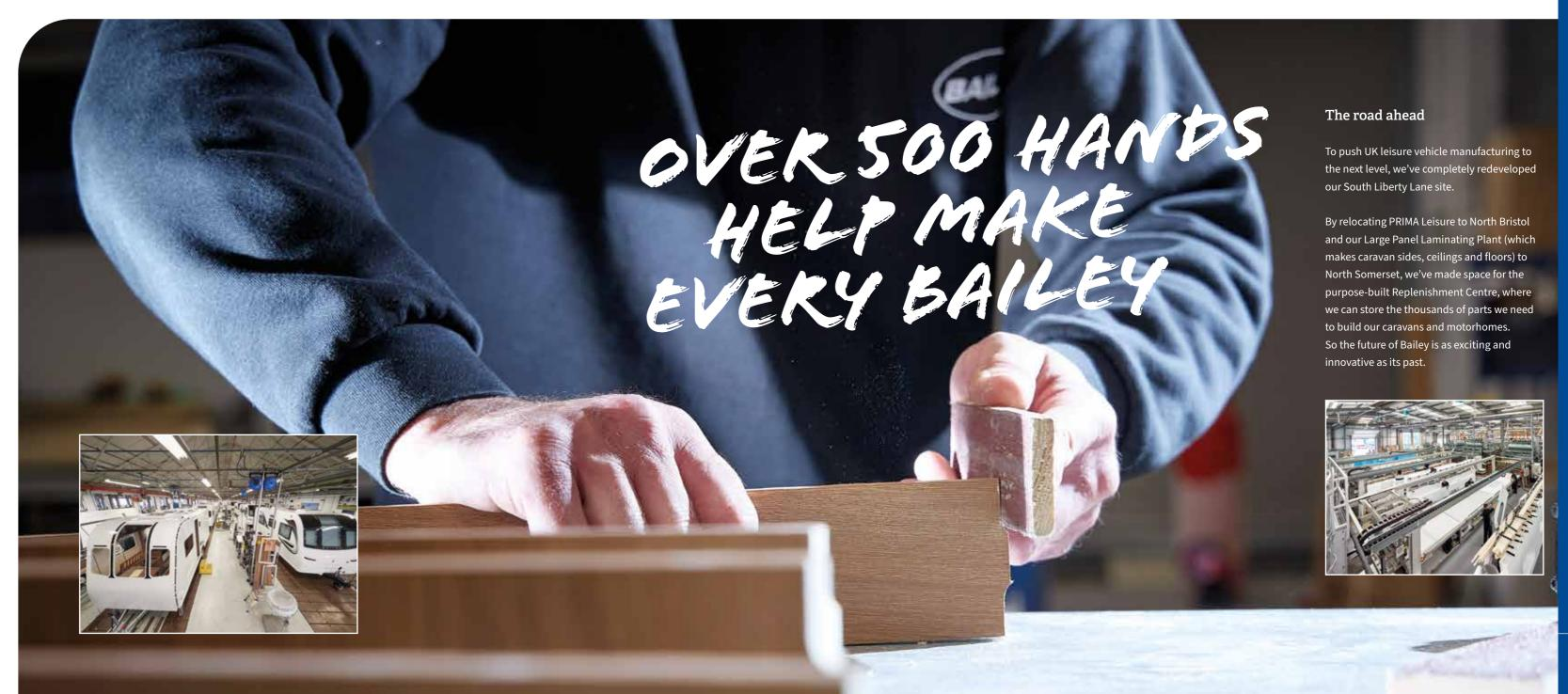
We've been proud to call South Bristol home since 1948. Martin Bailey designed and built the first Bailey caravan in his garage, just a stone's throw from the South Liberty Lane site that now houses our 14.5-acre production facility.

We think of ourselves as one big family. Most of us live nearby and have been part of Bailey for a long time (ten years is the average length of service).

Over 500 hands make every Bailey

From our joiners and electricians, to our designers and fabricators, we have the skills, expertise and experience to build a complex range of caravans and motorhomes, all in the same plant – and all by hand.

We've invested heavily in South Liberty Lane over the last 20 years, including the UK's only mechanised assembly line, so our optimised production process is considered one of the most advanced in Europe. Quantity sits very comfortably with quality.



Tested to the limit

From desert dust to Arctic ice, we put our caravans through their paces, so they're at their best on the roads of Great Britain - and beyond.

Good enough simply isn't good enough. It's why we go to such great – and sometimes extreme – lengths to make sure our caravans and motorhomes can perform, whatever's thrown their way.

It's only through rigorous testing that we're satisfied our products are ready for the road. It's why we push our vehicles harder and further, and for longer – and continually set industry performance standards.

Every new range, for example, goes through cold chamber testing down to -15°C, so we can work with our heating system partners, to get the best possible results in thermal insulation classification. We also put them through accelerated life tests, so we can complete a full structural evaluation. The test conditions are far in excess of what a caravan is likely to encounter in its lifetime.

If something's not up to the job, we go back to the drawing board until it is, before testing it rigorously to make sure it's right. That way, when our products get out there on the road, we know every single one is the best it can be.



Go anywhere, do everything

Cold chambers and test trucks are one thing, but few things beat getting out there properly.

In 2015, we took two caravans on a 3,500-mile journey through the Australian Outback. During the two-week trip, they stood up to everything the elements could throw at them, proving they could hold their own in even the toughest conditions.

In 2017, we embarked on another marathon endurance test; this time with two caravans and a motorhome, on a 5,000-mile trip to Northern Finland – and well inside the Arctic Circle. Conditions couldn't have been more different than the Red Centre of Australia, but once again the vehicles took everything in their stride.

The successes of these adventures really whet our appetite. So, we decided to embark on a third: 21 countries in 21 days, across two continents – without a rest. From Bristol to Istanbul, we're proud to say the vehicles were more than capable and eager for more – even if we were well in need of a break.





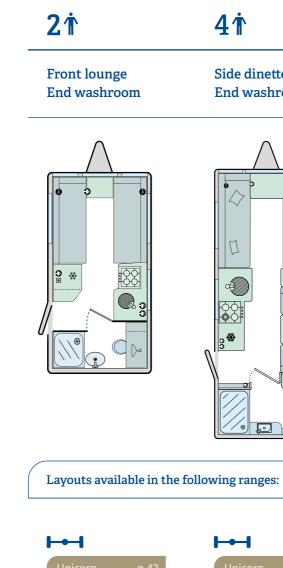
8ft wide touring caravans

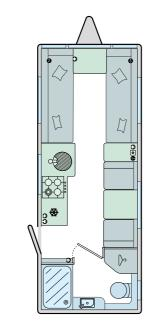
Extra space that's made for touring or seasonal use, and available across the Alicanto Grande and Pegasus Grande SE ranges.



Single axle options

Twin axle options

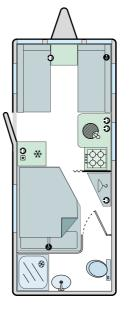




4†

Side dinette

End washroom

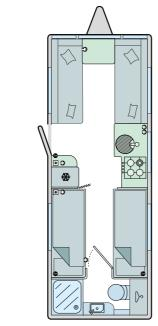


p.64

Corner double bed

End washroom

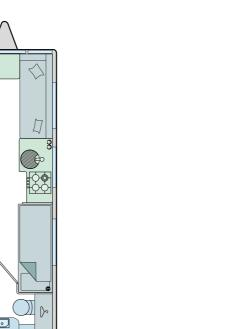
4市

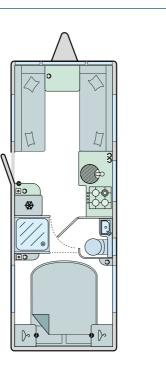


4†

Twin bed

End washroom

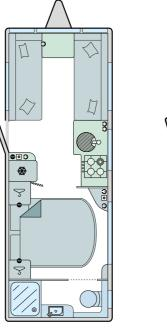




4†

Island double bed

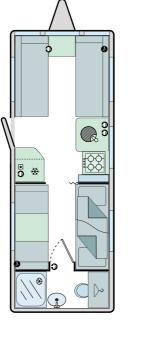
Central washroom



4市

Island double bed

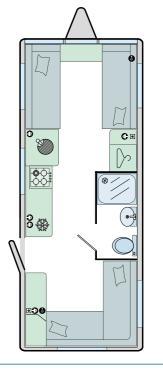
End washroom



5市

Bunk bed

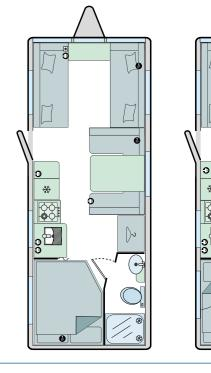
End washroom



3[†] 5[†]

Twin lounge

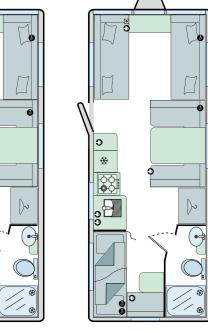
Mid washroom



6↑

Corner double bed

Corner washroom



6★


Bunk bed

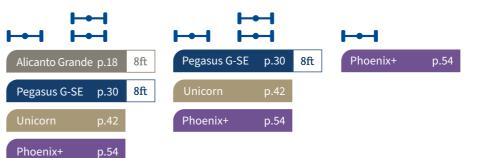
Corner washroom









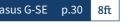








 \vdash










Touring caravan or an 8ft wide touring caravan?

Space comes as standard across all our

ranges, but you can choose to go 8ft wide with the Alicanto Grande and Pegasus Grande SE ranges, for up to 25% more interior space.







Luxurious & limitless

Generous in every direction, the 8ft wide Alicanto Grande is the last word in luxury. Choose from two fully specified layouts, where the only thing not included is the view.

There are two models to choose from in this range.

The 8ft wide Pegasus Grande SE has been designed to offer a unique range of generous layouts, perfect for relaxing or entertaining in style.

There are seven models to choose from in this range.

Stylish & spacious

Effortless practicality meets simple elegance. Packed with features, the Unicorn range sets a new standard, so you can escape in both style and luxury.

There are seven models to choose from in this range.

Comfortable & capable

Strike the perfect balance between space, comfort and affordability, with the Phoenix+ range. Lightweight, versatile – and ready for everything.

There are six models to choose from in this range.

There are three models to choose from in this range.









Compact & confident

Dare to be different, with the agile, eye-catching Discovery range. The contemporary styling and ingenious use of space make a Discovery the perfect partner to every adventure.

model available with Twin Axle 4x models available with Twin Axle

Effortless & elegant

MUNICORN

models available with Twin Axle

Range comparison

Signature vertical front skylight

Vertical infinity front window

External satellite connection point

AL-KO ATC trailer control system

AL-KO secure portable wheel lock

Interior floor mounted spare wheel and tyre

Truma Combi heating and hot water system

TRACKER Retrieve Stolen Vehicle Recovery System

Status 570 telescopic directional digital television aerial

AL-KO chassis mounted spare wheel carrier and steel spare wheel

TRACKER PIR intruder alarm with tilt sensor and key fob operation

Branded DAB radio with USB connection point and Bluetooth capability

Dometic 10-series 153 litre fridge freezer with universal handed door mechanism (model specific)

Thetford K-Series combined oven and grill, with electric hotplate and three gas burner hob

Alde programmable radiator heating and hot water system

Dometic 98 litre refrigerator and 12 litre freezer (model specific)

Dometic 101 litre refrigerator and 12 litre freezer (model specific) Dometic 133 litre tower refrigerator and 12 litre freezer (model specific)

Thetford Triplex combined oven and grill, with three gas burner hob

Rooflight mounted Omnivent extractor fan above kitchen

Thetford K-Series combined oven and grill, with four gas burner hob

TRACKER Monitor Thatcham CAT 7 approved Stolen Vehicle Recovery System

Truma solar panel

Exterior 230v socket External gas BBQ point

AL-KO shock absorbers AL-KO caravan jack

Aerodynamically profiled double glazed Polyplastic windows throughout

Flush fit 'Piuma' side windows with integrated framed flyscreen and blinds



•

MALICANTO GRANDE

•

•

•

•

•

8ft wide Touring Caravans



•

•

•



•

Touring Caravans

















•

•







Get to know Alicanto Grande

Generous in every direction, the 8ft wide Alicanto Grande is the last word in luxury. Choose from two fully specified layouts, where the only thing not included is the view.

2 Models


4 Berths

Packed to the rooflights with features, the Alicanto Grande is our flagship range, where comfort, style and practicality combine to take luxury to a whole new level.

At 8ft wide, there's an extra 10% of floor space, to give you enhanced seating and king-size fixed beds, complete with pocket sprung 'Poise' mattresses. You'll find smart use of space throughout, along with the latest appliances, technology and safety features all in a package that's as comfortable touring as it is for seasonal use. Wherever you decide to take the Alicanto Grande, you'll turn heads.








Key features

- Vertical infinity front window and moulded surround with integral task lighting and speakers
- 2 Dual finish 'Satin Cashmere' British design overhead curved locker doors with 'Light Oak' contrasting stripe
- 3 New streamline front corner lockers
- 4 New optional 'Latimer' soft furnishings with practical Aquaclean fabric
- 5 Conventional cushion construction with fully sprung knee rolled base cushions, foam filled back rests and curved corner sections with removable head rests
- 6 L-shape kitchen design
- New 'Hazelnut' deep pile loose fit drop in carpets



- 1 New branded 700 watt integrated microwave oven with non-moving ceramic hot plate
- 2 Thetford dual fuel hob with electric hotplate and three gas burners
- 3 New built-in kitchen wine rack

- 4 New backlit washroom mirror
- 5 New washroom heated towel rail (twin axle only)
- 6 **New** Belfast style washroom hand basin with swan neck tap











- 7 Two-drawer front chest with slide out occasional table and soft close drawers
- 8 New standard 'Portobello' soft furnishings
- 9 **New** king-size fixed island bed with full width back lit soft touch fixed headboards
- 10 Bespoke caravan bedding sets to coordinate with caravan soft furnishings (cost option)
- 11 New superior pocket sprung 'Poise' fixed bed mattress













- 1 Large white fully lined square shower cubicle with bi-fold partition door and integral lighting
- New in-shower moulded storage shelf
- 3 Alde heating touch screen user-friendly control panel
- 4 New RGB colour change ambient lighting system
- 5 Dometic 10-series 153 litre electronic fridge freezer with universal handed door mechanism and high security travel lock (twin axle model only)
- 6 **New** branded Perspex kitchen splashback with chrome detailing
- 7 New under-mount circular sink with swan-neck mixer tap, flush fit cover and integrated draining area
- 8 Dedicated cutlery drawer













- 10 New easy access rear exterior through-boot
- 11 AL-KO AKS 3004 stabiliser AL-KO shock absorbers



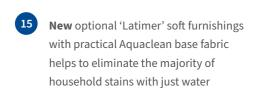
- 13 New rooflight mounted Omnivent extractor fan above kitchen
- 14 New Avtex mobile WiFi system













Find your Retailer Go to baileyofbristol.co.uk/find-a-retailer

ALICANTO GRANDE


Specification































Exterior features

- · High performance GRP skinned 'Polar White' Alu-Tech bodyshell (Go to page 4 to find out more about our patented construction)
- · AL-KO one-piece galvanised steel chassis, braking system and running gear
- New aerodynamic front profile
- New flush-fit single piece front impact resistant bumper with integral chrome capped grab handles and step up a-frame fairing
- New flush-fit single piece rear impact resistant bumper with integral light cluster
- **New** rear vertical pillar mouldings with integral chrome capped grab handles
- 'Diamond cut' style 15" (single axle models) or 14" (twin axle models) TUV tested alloy wheels
- **New** front and rear heavy duty corner steadies
- · New vertical infinity front window and moulded surround with integral task lighting and speakers
- **New** pleated cassette blinds to front three windows
- · New flush fit 'Piuma' side windows with integrated framed flyscreen and blinds
- Midi Heki rooflights located throughout the main habitation areas
- Hartal GRP skin two-part large aperture exterior door with window, waste bin and dustpan and brush, Hartal pleated full length flyscreen and exterior door drip tray

- New easy access rear exterior through-boot
- New offside exterior service light
- New 'Alicanto Series 2' graphics scheme

Living room

- New Bailey 'Light Oak' furniture finish
- New dual finish 'Satin Cashmere' British design overhead curved locker doors with 'Light Oak' contrasting stripe
- Premium quality chrome finish fixture and fittings
- New streamline front corner lockers
- · 'Light Oak' finish freestanding table with dedicated storage
- Two-drawer front chest with slide out occasional table and soft close drawers
- Beech slat seat bases with sprung hinged tops for extra comfort and ease of access
- Conventional cushion construction with fully sprung knee rolled base cushions, foam filled back rests and curved corner sections with removable head rests, all featuring premium quality fabrics
- New 'Hazelnut' deep pile loose fit drop in carpets
- **New** standard 'Portobello' soft furnishings with co-ordinating curtain panels, one bolster cushion and four large square scatter cushions

 New optional 'Latimer' soft furnishings with practical 'Aquaclean' fabric, co-ordinating curtain panels, one bolster cushion and four large square scatter cushions

Entertainment

- External satellite connection point
- · Status 570 telescopic directional digital television aerial
- Up to two TV stations with 230v, 12v and two aerial sockets
- New two TV wall mounts and one TV bracket
- · New branded DAB Radio with USB connection point and Bluetooth capability
- · New additional twin speakers in rear bedrooms
- New Avtex mobile WiFi system (including introductory data and support package)

Bedroom

- · New king-size fixed island beds with aluminium frames and gas strut assisted opening mechanism
- New superior pocket sprung 'Poise' fixed bed mattress
- Beech slat bed bases with sprung hinged tops for extra comfort and ease of access
- New full width back lit soft touch fixed bed headboards

- New dual shaped wardrobes to maximise fixed bed width with mattress height storage cubby holes
- New bedside storage compartments

Kitchen

- · New rooflight mounted Omnivent extractor fan above kitchen
- L-shape kitchen design with dedicated cutlery drawer with up to 25% more worktop surface and 30% more storage
- 'Slate Grey marble' finish kitchen worktop laminate
- · Drop down hob cover worktop in matching 'Slate Grey' finish
- New under-mount circular sink with swan-neck mixer tap, flush fit cover and integrated draining area
- New branded Perspex kitchen splashback with chrome detailing
- · Soft close kitchen drawers with cutlery tray
- · New built-in kitchen wine rack
- New Dometic 133 litre tower refrigerator and 12 litre freezer with universal handed door and high security travel lock (single axle models only)
- · Dometic 10-series 153 litre electronic fridge freezer with universal handed door mechanism and high security travel lock (twin axle models only)
- · Thetford 'K-Series' combined oven, grill and hob with electronic ignition and flame failure device

and three gas burners • New branded 700 watt integrated microwave oven

• Thetford duel fuel hob with electronic hot plate

with non-moving ceramic hot plate

Bathroom

- New 'Cashmere' finish washroom worktop laminate
- Inboard shower unit with ceramic ball mixer tap and Ecocamel shower head
- · Large white fully lined square shower cubicle with bi-fold partition door and integral lighting
- · Ceiling mounted pull down hanging rail on shower hood
- · New in-shower moulded storage shelf
- New Belfast style washroom hand basin with swan neck tap and full decorative splashback
- · New backlit washroom mirror
- · Built in Thetford C-260 cassette toilet with remote header tank and recessed toilet roll storage shelf

Electrical

- Truma 80 watt solar panel
- New offside 230v power inlet for mains hook-up and Whale Easi-Slide cover
- **New** exterior 230v socket with integrated aerial jack outlet and Whale Easi-Slide cover

- 12v internal lighting system including LED downlighters and directional spotlights plus ambient over locker and mid-level feature lighting
- New RGB colour change ambient lighting system
- 230v power supply with up to six interior sockets · Four USB points mounted in directional
- spotlights **New** wireless charging pad with two integrated
- New centrally located electrical control panel

Heating and plumbing

USB points

- Alde Hydronic Compact 3020 programmable radiator heating system with combined water heating
- Alde 3020 boiler for improved fuel economy
- Dual fuel 6.4kw gas and up to 3.15kw electric power sources
- Alde touch screen user-friendly control panel with back up battery for uninterrupted programming
- Washroom panel radiator (single axle)
- **New** washroom heated towel rail (twin axle only)
- On-board 40L water tank (twin axle models only)
- Whale high flow submersible pump
- Truma gas BBQ point with new Whale Easi-Slide cover

Safety and security

- New high security exterior door lock
- AL-KO ATC trailer control system
- AL-KO AKS 3004 stabiliser
- AL-KO shock absorbers
- AL-KO chassis mounted spare wheel carrier and steel spare wheel
- AL-KO caravan jack
- AL-KO Secure portable wheel lock (two for twin axle models)
- · TRACKER Monitor Thatcham CAT 7 approved Stolen Vehicle Recovery System (including first three months subscription fee)
- TRACKER PIR activated intruder alarm featuring a tilt sensor and key fob operation

Warranty

- Supplied with a six-year transferable bodyshell integrity warranty and a three-year transferable manufacturer's warranty*
- · Four-year transferable extension to bodyshell integrity warranty (making ten years in total) and/or three-year transferable extension to manufacturer's warranty (making six years in total) available as cost options*

Optional extras

- Truma iNet system (Retailer fit)
- New optional 'Latimer' soft furnishings with Aguaclean fabric helps to eliminate the majority of household stains with just water
- · Bespoke caravan bedding sets to co-ordinate with caravan soft furnishings

*Terms and conditions apply.

Please visit baileyofbristol.co.uk/warranties-servicing for more information.



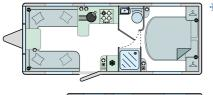


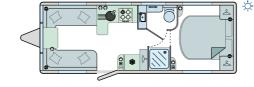




Internal Length	6.112m/20'1"
Shipping Length	7.381m/24'3"
Overall Width	2.450m/8'0"
Overall Height	2.605m/8'7"
Internal Headroom	1.960m/6'5"
Awning Size	1031cm
Tyre Sizes	195/70 R15
MTPLM	1700kg
MRO	1546kg
Total User Payload	154kg

.12m/20'1"	Internal Length	6.334m/20'9"
381m/24'3"	Shipping Length	7.862m/25'10"
150m/8'0"	Overall Width	2.450m/8'0"
605m/8'7"	Overall Height	2.605m/8'7"
960m/6'5"	Internal Headroom	1.960m/6'5"
31cm	Awning Size	1083cm
5/70 R15	Tyre Sizes	185/65 R14
00kg	MTPLM	1847kg
46kg	MRO	1687kg
4kg	Total User Payload	160kg









Bed Sizes

Lisbon

ront Double	2.12m x 1.13m / 1'0" x 3'9"	Fro
ront N/S Single	1.77m x 0.64m / 5'9" x 2'1"	Fro
ront O/S Single	1.74m x 0.64m / 5'8" x 2'1"	Fro
ear Fixed Double	1.90m x 1.53m / 6'3" x 5'0"	Re

Front Double	2.12m x 1.21m / 7'0" x 4'0"
Front N/S Single	1.85m x 0.64m / 6'0" x 2'1"
Front O/S Single	1.82m x 0.64m / 5'11" x 2'1
Rear Fixed Double	1.90m x 1.53m / 6'3" x 5'0"

 $A tolerance in the MRO \ has been allowed for in the calculations of Payload Margins. The awning length measurement shown is to be a constant of the measurement of the payload Margins. The awning length measurement of the measurement of th$ interpreted as a guide only and an enquiry should be made to individual awning manufacturers as to the correct size. Bed sizes are measured at the widest point of the bed.



Compare Alicanto Grande online Go to baileyofbristol.co.uk/compare-alicanto



Lavishly accessorised as standard; the Alicanto Grande is the ultimate in luxury touring. Enhance the refined design with an exclusive range of accessories specially made to match the five-star experience.

Continue the sophisticated Alicanto style throughout with a choice of bespoke bedding and soft furnishings sets, hi-tech entertainment systems, and a tailor-made washroom window privacy screen to create your own private retreat.

Preserve the elegant Alicanto exterior with an exclusive selection of towing, wheel, and hitch covers that will add an extra element of class and safety to your van, whilst celebrating the Bailey brand.

Discover over 25,000 Bailey parts and accessories at primaleisure.com or through your local Bailey Retailer.



















PEGASUS
GRANDE SE

CAND STRETCH OUT)

Stylish & spacious

Get to know Pegasus Grande SE

The extra-wide Pegasus Grande SE has been designed to offer a unique range of generous layouts, perfect for relaxing or entertaining in style.

A fresh take on a firm favourite, the Pegasus Grande SE gives this familiar Bailey range an all-new look, inside and out. More space meets more choice.

With seven unique layouts offering up to 25% more space inside, the 8ft wide Pegasus is both versatile and comprehensively specified. Brimming with features, it combines smart design with stylish touches, so you have everything you'll need to enjoy your holiday, no matter if you're hitting the road or finding a spot for the season. Comfort and convenience await.

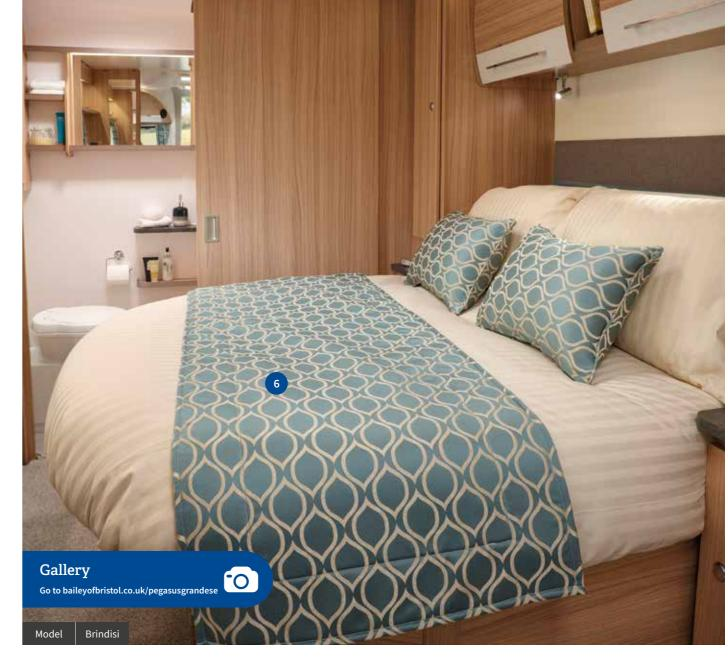




Key features

- 1 New Bailey 'Light Oak' furniture finish
- 2 Vertical front skylight surround with integral task lighting
- 3 G-shaped front lounge with sliding front dinette table (model specific)
- 4 New optional 'Barbican' soft furnishings
- 5 New domestic style sofa seating featuring premium quality fabrics and knee rolled sprung base cushions seat bases
- 6 Bespoke caravan bedding sets to co-ordinate with caravan soft furnishings (cost option)













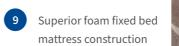


- 1 Full width backlit washroom mirror (model specific)
- 2 White gloss shower cubicle with bi-fold partition door and integral lighting
- 3 New branded Perspex kitchen splashback with silver detailing
- 4 New stainless steel round kitchen sink with concealed fixings, mixer tap, washing up bowl and drainer
- 5 Thetford dual fuel hob with electric hotplate and three gas burners
- 6 700 watt Dometic microwave oven with non-moving ceramic hot plate





- 7 **New** standard 'Goldhawk' soft furnishings
- 8 New dual finish Italian design overhead curved locker doors with 'canvas' textured contrasting stripe















1 New Dometic 10-series 153 litre electronic fridge freezer

2 Washroom hand basin and mixer tap


point and Bluetooth capability

4 USB sockets in directional spotlights

with integrated storage cupboard

3 New branded DAB radio with USB connection

with universal handed door mechanism (model specific)

























- 5 Truma user-friendly digital control panel with adjustable fan and water boost functions
- 6 Through-boot easy access large exterior storage locker (model specific)
- 7 Truma 100 watt solar panel
- 8 Two-drawer front chest with slide out occasional table and soft close drawers (model specific)

- 9 **New** low level storage cupboard beneath front chest (model specific)
- 10 Drop-down hob cover worktop
- New 'Pegasus Grande SE' graphics scheme and 'Dove Grey' sides



8ft

Specification



























PEGASUS GRANDE SE

Exclusive Pegasus Grande SE features

- New high performance GRP skinned 'Dove Grey' and 'Polar White' Alu-Tech Bodyshell
- New 'Pegasus Grande SE' graphics scheme
- New Bailey 'Light Oak' furniture finish
- New dual finish Italian design overhead curved locker doors with 'canvas' textured contrasting stripe
- **New** low level storage cupboard beneath front chest (model specific)
- **New** stainless steel round kitchen sink with concealed fixings, mixer tap, washing up bowl and drainer
- **New** branded Perspex kitchen splashback with silver detailing
- New Dometic 10-series 153 litre electronic fridge freezer with universal handed door mechanism (twin axle models only)

- New 700 watt Dometic microwave oven with non-moving ceramic hot plate
- New silver finish interior grab handle for ease of access in and out of the caravan
- · New domestic style sofa seating featuring premium quality fabrics and knee rolled sprung base cushions seat bases for enhanced comfort
- New standard 'Goldhawk' soft furnishings with co-ordinating curtains, two large square and two small rectangular scatter cushions
- New optional 'Barbican' soft furnishings with co-ordinating curtains, two large square and two small rectangular scatter cushions
- New 'Hazelnut' loose fit carpet
- · New branded DAB radio with USB connection point and Bluetooth capability

Exterior features

- AL-KO one-piece galvanised steel chassis, braking system and running gear
- · Flush-fit single piece front and rear impact resistant bumper with integral grab handles and step up A-frame fairing
- · 'Silver' 15" (single axle models) or 14" (twin axle models) TUV tested allov wheels
- · Aerodynamically profiled double glazed Polyplastic opening vertical front skylight and windows throughout
- · Vertical front skylight surround with integral task lighting
- Remis 2-part pleated flyscreen and blind to vertical skylight and Remis pleated flyscreen and blinds to principal windows
- Midi and mini Heki rooflights located throughout the habitation area
- · Hartal GRP skin two-part large aperture exterior door with window, waste bin and dustpan and brush, Hartal pleated full length flyscreen and exterior door drip tray
- · Through-boot easy access large exterior storage locker (model specific)
- · Easy access exterior storage locker (model specific)

Living room

- · Premium quality chrome finish fixture and fittings
- · 'Nordic Stone' finish freestanding table with dedicated storage
- · Two-drawer front chest with slide out occasional table and soft close drawers (model specific)
- · G-shaped front lounge with sliding front dinette table (model specific)
- Central U-shaped dinette area with sliding table (model specific)
- Beech slat seat bases with sprung hinged tops for extra comfort and ease of access
- Domestic style sofa seating featuring premium quality fabrics and sprung seat bases for enhanced comfort
- · Interior grab handle for ease of access in and out of the caravan

Entertainment

- Status 570 telescopic directional digital television aerial
- TV station with 230v, 12v and up to two aerial socket
- TV wall mount (model specific)
- Branded dual cone stereo speakers for superior sound quality
- Pre-wired for WiFi (Retailer fit)

Bedroom

- · Beech slat bed bases with sprung hinged tops for extra comfort and ease of access (model specific)
- · Fixed double beds with aluminium frames and gas strut assisted opening mechanism (model specific)
- · Superior foam fixed bed mattress construction
- · Padded headboards for fixed beds (model specific)
- Fold-out pull-up bunk (model specific)

Kitchen features

- · 'Nordic Stone' kitchen worktop laminate
- Drop down hob cover worktop in matching 'Nordic Stone' finish
- Integral dedicated cutlery tray
- · Remis splash proof roller blind to kitchen window
- · Dometic 103 litre refrigerator and 12 litre freezer with electronic ignition (single axle models)
- Thetford 'K-Series' combined oven, grill and hob with electronic ignition and flame failure device
- · Thetford dual fuel hob with electric hotplate and three gas burners

Bathroom features

- 'Nordic Stone' washroom worktop laminate
- White gloss shower cubicle with bi-fold partition door and integral lighting
- Bathroom storage cupboard
- Full width washroom mirror (model specific)
- Washroom hand basin and mixer tap
- Thetford C-260 cassette toilet with integrated header tank (model specific)
- · Built in Thetford C-260 cassette toilet with remote header tank (model specific)

Electrical

- Truma 100 watt solar panel
- Exterior 230v socket
- 12v internal lighting system including LED down-lighters and directional spotlights plus ambient over locker lighting
- 230v power supply with up to six interior sockets
- Up to four USB sockets in directional spotlights
- Centrally located electrical control panel

Heating and plumbing

- Truma Combi 4 heating system, combined water and room heating with dual fuel 4kw gas and 1.8kw electric power sources (single axle models)
- · Truma Combi 6 heating system, combined water and room heating with dual fuel 6kw gas and 1.8kw electric power sources (twin axle models)
- Truma user friendly digital control panel with adjustable fan and water boost functions
- · Whale high flow submersible pump
- Truma gas BBO point

Safety and security

- · AL-KO ATC trailer control system
- AL-KO AKS 3004 stabiliser
- AL-KO chassis mounted spare wheel carrier and steel spare wheel
- · AL-KO wheel lock receiver
- TRACKER Retrieve Stolen Vehicle Recovery System (including first three months subscription fee)

Warranty

- Supplied with a six-year transferable bodyshell integrity warranty and a three-year transferable manufacturer's components warranty*
- Four-year transferable extension to bodyshell integrity warranty (making 10 years in total) and/or three-year transferable extension to manufacturer's warranty (making six years in total) available as cost options*

Optional extras

- Truma iNet system (Retailer fit)
- Optional 'Barbican' soft furnishings
- · Bespoke caravan bedding sets to co-ordinate with caravan soft furnishings (model specific)

*Terms and conditions apply. Please visit baileyofbristol.co.uk/warranties-servicing for more information.



Twin Axle





4 🛉





1		-	1
الاحدا			
-5	-	88	in the

6.334m/20'9"

7.863m/25'10"

2.450m/8'0"

2.608m/8'7"

1.960m/6'5"

1077cm

185/65R14

1656kg

1496kg

160kg

2.23m x 1.29m/7'4" x 4'3"

1.91m x 1.39m/6'3" x 4'7"

Bologna

Internal Length

Shipping Length

Overall Width

Overall Height

Awning Size

Bed Sizes

Front Double

Rear Fixed Double

Tyre Sizes

MTPLM

MRO

Internal Headroom



6.334m/20'9"

2.450m/8'0"

2.608m/8'7"

1.960m/6'5"

1077cm

1538kg

160kg

2.23m x 1.29m/7'4" x 4'3"

1.86m x 1.39m/6'1" x 4'7"

185/65R14

7.863m/25'10"

Messina

Internal Length

Shipping Length

Overall Width

Overall Height

Awning Size

Tyre Sizes

Bed Sizes

Front Double

Rear Fixed Double

MTPLM

MRO

Internal Headroom

Total User Payload



6.334m/20'9"

7.863m/25'10"

2.450m/8'0"

2.608m/8'7"

1.960m/6'5"

1075cm

1715kg

1535kg

180kg

185/65R14



6.334m/20'9"

7.863m/25'10"

2.450m/8'0"

2.608m/8'7"

1.960m/6'5"

1077cm

1724kg

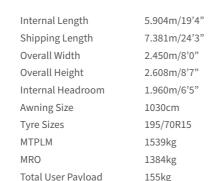
1544kg

180kg

185/65R14

Rimini

Internal Length	5.904m/19'4"
Shipping Length	7.381m/24'3"
Overall Width	2.450m/8'0"
Overall Height	2.608m/8'7"
Internal Headroom	1.960m/6'5"
Awning Size	1033cm
Tyre Sizes	195/70R15
MTPLM	1556kg
MRO	1401kg



Brindisi

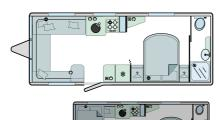


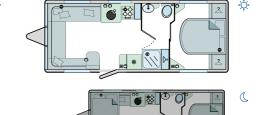
Ancona

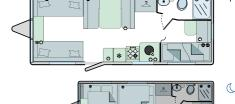
Internal Length	5.904m/19'4"
Shipping Length	7.381m/24'3"
Overall Width	2.450m/8'0"
Overall Height	2.608m/8'7"
Internal Headroom	1.960m/6'5"
Awning Size	1033cm
Tyre Sizes	195/70R15
MTPLM	1600kg
MRO	1435kg

Total User Payload









Turin

Internal Length

Shipping Length

Overall Width

Overall Height

Awning Size

Tyre Sizes

MTPLM

MRO

Internal Headroom

Total User Payload

Bed Sizes

Palermo

Internal Length

Shipping Length

Overall Width

Overall Height

Awning Size

Tyre Sizes

MTPLM

MRO

Internal Headroom

Total User Payload

ront Double	2.17m x 1.46m/7'1" x 4'10"
ront N/S Single	1.87m x 0.63m/6'2" x 2'1"
ront O/S Single	1.90m x 0.63m/6'3" x 2'1"
lid O/S Double	1.99m x 1.13m/6'6" x 3'9"
ear N/S Fixed Bunks	1.87m x 0.70m/6'2" x 2'4"



Front Double	2.17m x 1.46m/7'1" x 4'10"
Front N/S Single	1.87m x 0.63m/6'2" x 2'1"
Front O/S Single	1.90m x 0.63m/6'3" x 2'1"
Mid O/S Double	1.99m x 1.13m/6'6" x 3'9"
Rear Fixed Double	1.86m x 1.37m/6'1" x 4'6"

Bed Sizes

Total User Payload

Front Double	2.23m x 1.23m/7'4" x 4'0"
Rear N/S Fixed Single	1.89m x 0.77m/6'2" x 2'6"

ront Double	2.23m x 1.23m/ / 4" x 4'0"
ear N/S Fixed Single	1.89m x 0.77m/6'2" x 2'6"
ear O/S Fixed Single	1.89m x 0.77m/6'2" x 2'6"

Bed Sizes

ront Double	2.23m x 1.23m/7'4" x 4'0
Rear Fixed Double	1.91m x 1.39m/6'3" x 4'7

Bed Sizes

Front Double 2.23m x 1.46m/7'4" x 4'9" Front N/S Single 1.90m x 0.65m/6'2" x 2'1" Front O/S Single 1.90m x 0.65m/6'2" x 2'1" Rear Double 1.82m x 1.58m/5'11" x 5'2" Rear Fold-out Bunk 1.68m x 0.62m/5'6" x 2'0"

A tolerance in the MRO has been allowed for in the calculations of Payload Margins. The awning length measurement shown is to be interpreted as a guide only and an enquiry should be made to individual awning manufacturers as to the correct size. All Single Axle in 1600kg chassis. All Twin Axle in 1800kg chassis. Bed sizes are measured at the widest point of the bed.





Unicorn

Get to know

Effortless practicality meets

2-4 Berths

- central heating system
- Stylish interiors featuring 'Light Oak' furniture and a choice of two luxurious soft furnishing schemes

• Tracker Monitor system with integral intruder alarm

UNICORN

Our Unicorn range has become a firm favourite with the luxury market owner and this new fifth-generation Unicorn is no exception.

With seven models to choose from, the new Unicorn boasts style and luxury. Its specification ticks all the practicality boxes, as well as new stylish features; complete with a choice of two luxurious soft furnishing schemes. If that wasn't enough, the Unicorn offers an unmissable new look front exterior infinity window. Wherever you want to travel, look no further than the new Unicorn to travel in the height of luxury.



Key features

- New vertical front infinity window and moulded surround with integral task lighting and speakers
- 2 New streamline front corner lockers
- 3 New dual finish 'Satin Cashmere' British design overhead curved locker doors with 'Light Oak' contrasting stripe
- 4 New standard 'Chiswick' soft furnishings
- 5 Two-drawer front chest with slide out occasional table and soft close drawers
- 6 New conventional sprung cushion construction with knee roll base cushions and back rests, featuring premium quality fabrics
- 7 **New** Bailey 'Light Oak' furniture finish





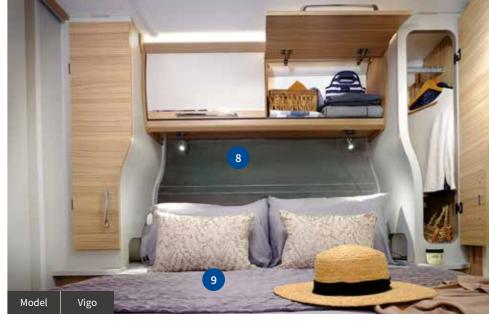




- Drop down kitchen worktop
 extension (model specific)
- 2 Drop down hob cover worktop
- 3 Thetford dual fuel hob with electric hotplate and three gas burners
- 4 New built-in kitchen wine rack (model specific)
- New 700 watt Dometic microwave oven with non-moving ceramic hot plate



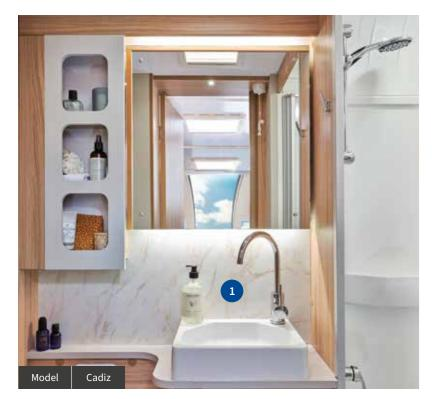







- 6 New backlit washroom mirror (model specific)
- 7 Large fully lined square shower cubicle with bi-fold partition door and integral lighting
- 8 New wider fixed double beds with full width soft touch headboards
- 9 Superior foam fixed bed mattress construction (model specific)
- Bespoke caravan bedding sets to co-ordinate with caravan soft furnishings (cost option)

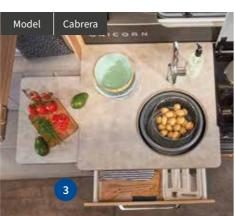





- 1 New Belfast style washroom hand basin with swan neck tap and full decorative splashback
- 2 New front corner wall-mounted soft touch storage pouches
- 3 Soft close kitchen drawers with cutlery tray
- 4 Alde touch screen user-friendly control panel with back up battery for uninterrupted programming
- 5 **New** branded Perspex kitchen splashback with chrome detailing
- 6 Freestanding table with dedicated storage
- 7 **New** optional 'Temple' soft furnishings (cost option)





















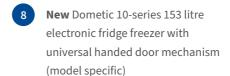


UNICORN










9 Up to four USB sockets in directional spotlights and **New** wall mounted sockets

10 New in-shower moulded storage





12 New 'Silver' 15" (single axle models) or 14" (twin axle models) TUV tested alloy wheels





MUNICORN

Specification



























Exclusive Unicorn features

- New 'Silver' 15" (single axle models) or 14' (twin-axle models) TUV tested alloy wheels
- **New** vertical front infinity window and moulded surround with integral task lighting and speakers
- New 'Unicorn Series 5' graphics scheme
- New offside exterior service light
- New Bailey 'Light Oak' furniture finish
- New dual finish 'Satin Cashmere' British design overhead curved locker doors with 'Light Oak' contrasting stripe
- **New** streamline front corner lockers
- **New** conventional sprung cushion construction with knee roll base cushions and back rests, featuring premium quality fabrics
- **New** standard 'Chiswick' soft furnishings with co-ordinating curtain panels, two bolster cushions, two large square and two rectangular scatter cushions
- New optional 'Temple' soft furnishings with co-ordinating curtain panels, two bolster cushions, two large square and two rectangular scatter cushions
- New front corner wall-mounted soft touch storage pouches

- New 'Hazelnut' loose fit drop in carpets
- New pre-wired for WiFi (Retailer fit)
- · New full width soft touch fixed bed headboards (model specific)
- New fold-out pull-up bunk (model specific)
- New dual shaped wardrobes to maximise fixed bed size, including mattress height storage cubby holes (model specific)
- New wider fixed double beds with aluminium frames and gas strut assisted opening mechanism (model specific)
- New branded Perspex kitchen splashback with chrome detailing
- New 'Nebula Silver' finish kitchen worktop laminate
- New built-in kitchen wine rack (model specific)
- New 'Cashmere' finish washroom worktop laminate
- New Belfast style washroom hand basin with swan neck tap and full decorative splashback
- New in-shower moulded storage
- New backlit washroom mirror (model specific)
- · New high security exterior door lock

Exterior features

- High performance GRP skinned 'Polar White' Alu-Tech bodyshell (Go to page 4 to find out more about our patented construction)
- · AL-KO one-piece galvanised steel chassis, braking system and running gear
- New aerodynamic front profile
- New flush-fit single piece front impact resistant bumper with integral chrome capped grab handles and step up A-Frame fairing
- New flush-fit single piece rear impact resistant bumper with integral light cluster
- New rear vertical pillar mouldings with integral chrome capped grab handles
- Front corner steadies and heavy duty rear corner steadies
- New two-part pleated blind to vertical infinity
- Double glazed polyplastic principal windows with Remis pleated flyscreen and blinds
- Midi and mini Heki rooflights located throughout the habitation area
- Hartal GRP skin two-part large aperture exterior door with window, waste bin and dustpan and brush, Hartal pleated full length flyscreen and exterior door drip tray
- New easy access exterior through-boot (model specific)
- Easy access exterior storage lockers

Living room

- · Premium quality chrome finish fixture and fittings
- · 'Light Oak' finish freestanding table with dedicated storage
- · 'Nebula Silver' wall mounted table (model specific)
- · Two-drawer front chest with slide out occasional table and soft close drawers
- Beech slat seat bases with sprung hinged tops for extra comfort and ease of access

Entertainment

- External satellite connection point
- Status 570 telescopic directional digital television aerial
- Up to two TV stations with 230v, 12v and two aerial sockets
- New up to two TV wall mounts (model specific)
- New branded DAB Radio with USB connection point and Bluetooth capability

Bedroom

- · Beech slat bed bases with sprung hinged tops for extra comfort and ease of access (model specific)
- · New wider fixed single beds with aluminium frames (model specific)
- Superior foam fixed bed mattress construction (model specific)

Kitchen features

- Drop down kitchen worktop extension (model specific)
- · Drop down hob cover worktop in matching 'Nebula Silver' finish
- · Stainless steel round kitchen sink with concealed fixings, swan-neck mixer tap, washing up bowl, drainer and chopping board
- Remis splash proof roller blind to kitchen window
- · Soft close kitchen drawers with cutlery tray
- · Dometic 101 litre refrigerator and 12 litre freezer with high security travel lock (model specific)
- Dometic 133 litre tower refrigerator and 12 litre freezer with high security travel lock (model specific)
- Dometic 10-series 153 litre electronic fridge freezer with universal handed door mechanism and high security travel lock (twin axle models only)
- · Thetford 'K-Series' combined oven, grill and hob with electronic ignition and flame failure device
- Thetford duel fuel hob with electronic hot plate and three gas burners
- New 700 watt Dometic microwave oven with non-moving ceramic hot plate

Bathroom features

- · Large white fully lined square shower cubicle with bi-fold partition door and integral lighting
- Ceiling mounted pull down hanging rail on shower hood
- Built in Thetford C-260 cassette toilet with remote header tank and recessed toilet roll storage shelf (model specific)

Electrical

- New offside 230v power inlet for mains hook-up with Whale Easi-Slide cover
- Truma 80 watt solar panel
- · New exterior 230v socket with integrated aerial jack outlet and Whale Easi-Slide cover
- 12v internal lighting system including LED downlighters and directional spotlights plus ambient over locker and mid-level feature lighting
- New curtain track lighting
- 230v power supply with up to six interior sockets
- · Up to four USB sockets in directional spotlights and **New** wall mounted sockets
- New centrally located electrical control panel

Heating and plumbing

- Alde Hydronic Compact 3020 programmable radiator heating system with combined water heating
- Alde 3020 boiler for improved fuel economy Dual fuel 6.4kw gas and up to 3.15kw electric
- Alde touch screen user-friendly control panel with back up battery for uninterrupted programming
- Washroom panel radiator

power sources

- · On-board 40 litre water tank (twin axle models only)
- · Whale high flow submersible pump
- Truma gas BBO point

Safety and security

- · AL-KO ATC trailer control system
- AL-KO AKS 3004 stabiliser AL-KO shock absorbers
- AL-KO chassis mounted spare wheel carrier and steel spare wheel
- AL-KO caravan jack
- AL-KO secure portable wheel lock (two for twin axle models)

- TRACKER Monitor Thatcham CAT 7 approved Stolen Vehicle Recovery System (including first three months subscription fee)
- TRACKER PIR activated intruder alarm featuring a tilt sensor and key fob operation

Warranty

- Supplied with a six-year transferable bodyshell integrity warranty and a three-year transferable manufacturer's warranty*
- Four-vear transferable extension to bodyshell integrity warranty (making ten years in total) and/or three-year transferable extension to manufacturer's warranty (making six years in total) available as cost options*

Optional extras

- Truma iNet system (Retailer fit)
- **New** optional 'Temple' soft furnishings
- Bespoke caravan bedding sets to co-ordinate with caravan soft furnishings (model specific)

*Terms and conditions apply.

Please visit baileyofbristol.co.uk/warranties-servicing for more information.











4 T

6.067m/19'11"

7.340m/24'1"

2.264m/7'5"

2.669m/8'9"

1.960m/6'5"

195/70R15C

1023cm



6.067m/19'11"

7.340m/24'1"

2.264m/7'5"

2.669m/8'9"

1.960m/6'5"

195/70R15C

1023cm

1600kg

1439kg

161kg



6.379m/20'11"

7.815m/25'8"

2.264m/7'5"

2.669m/8'9"

1.960m/6'5"

1076cm

185/65R14

1725kg

1566kg

159kg



S	evil	le

Awning Size

Tyre Sizes

Bed Sizes

Internal Headroom

Total User Payload

14m/17'1"
74m/21'3"
64m/7'5"
69m/8'9"

2 🕆

1.960m/6'5" 944cm 195/70R15C 1415kg 1289kg 126kg



5.667m/18'7"

6.881m/22'7"

2.264m/7'5"

2.669m/8'9"

1.960m/6'5"

195/70R15C

1003cm

1500kg

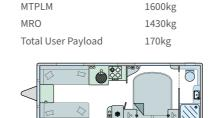
1348kg

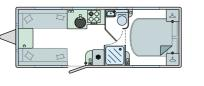
152kg

Cadiz

6.067m/19'11" Internal Length Shipping Length 7.340m/24'1" Overall Width 2.264m/7'5" Overall Height 2.669m/8'9" Internal Headroom 1.960m/6'5" Awning Size 1023cm Tyre Sizes 195/70R150 MTPLM 1600kg MRO











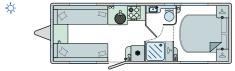
Pamplona

Internal Length

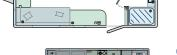
6 270m/20'11"

internat Length	6.379111/20 11
Shipping Length	7.815m/25'8"
Overall Width	2.264m/7'5"
Overall Height	2.669m/8'9"
Internal Headroom	1.960m/6'5"
Awning Size	1076cm
T 6:	105/65014

Tyre Sizes 185/65R14 MTPLM 1755kg MRO 1596kg Total User Payload 159kg









Front Double 1.93m x 1.52m/6'4" x 4'11" Front N/S Single 1.95m x 0.63m/6'5" x 2'1" Front O/S Single 1.95m x 0.63m/6'5" x 2'1"

Bed Sizes

Internal Length

Shipping Length

Overall Width

Overall Height

Awning Size

Tyre Sizes

MTPLM

MRO

Internal Headroom

Total User Payload

Front Double 1.93m x 1.52m/6'4" x 4'11" Front N/S Single 1.95m x 0.63m/6'5" x 2'1" Front O/S Single 1.95m x 0.63m/6'5" x 2'1" Rear O/S Single 1.83m x 0.64m/6'0" x 2'1"

Front Double 1.93m x 1.31m/6'4" x 4'3" Front N/S Single 1.75m x 0.63m/5'9" x 2'1" Front O/S Single 1.75m x 0.63m/5'9" x 2'1" Rear N/S Fixed Single 1.95m x 0.74m/6'4" x 2'5" Rear O/S Fold-out Bunk 1.79m x 0.60m/5'10" x 1'11" Rear O/S Fixed Single 1.95m x 0.74m/6'4" x 2'5"

Bed Sizes

Bed Sizes

Vigo

Internal Length

Shipping Length

Overall Width

Overall Height

Awning Size

Tyre Sizes

Internal Headroom

Front Double 1.93m x 1.31m/6'4" x 4'3" Front N/S Single 1.75m x 0.63m/5'9" x 2'1" Front O/S Single 1.75m x 0.63m/5'9" x 2'1" Rear Fixed Double 1.90m x 1.44m/6'3" x 4'9"

Bed Sizes

Cabrera

Internal Length

Shipping Length

Overall Width

Overall Height

Awning Size

Tyre Sizes

MTPLM

MRO

Internal Headroom

Total User Payload

Front Double 1.93m x 1.31m/6'4" x 4'3" Front N/S Single 1.75m x 0.63m/5'9" x 2'1" Front O/S Single 1.75m x 0.63m/5'9" x 2'1" Rear Fixed Double 1.90m x 1.44m/6'3" x 4'9"

Bed Sizes

Cartagena

Internal Length

Shipping Length

Overall Width

Overall Height

Awning Size

Tyre Sizes

MTPLM

MRO

Internal Headroom

Total User Payload

Front Double 1.93m x 1.52m/6'4" x 4'11" Front Double Front N/S Single 1.95m x 0.63m/6'5" x 2'1" Front O/S Single 1.95m x 0.63m/6'5" x 2'1" Rear Fixed Double 1.90m x 1.44m/6'3" x 4'9"

Bed Sizes

1.93m x 1.52m/6'4" x 4'11" Front N/S Single 1.95m x 0.63m/6'5" x 2'1" Front O/S Single 1.95m x 0.63m/6'5" x 2'1" Rear Fixed Double 1.90m x 1.44m/6'3" x 4'9"

A tolerance in the MRO has been allowed for in the calculations of Payload Margins. The awning length measurement shown is to be interpreted as a guide only and an enquiry should be made to individual awning manufacturers as to the correct size. Bed sizes are measured at the widest point of the bed.





Get to know Phoenix+

Strike the perfect balance between space, comfort and affordability with the Phoenix+ range. Lightweight, versatile – and ready for everything.

6 Models

2-5 Berths

- added stability
- 700 watt Dometic microwave oven with non-moving ceramic hot plate
- Four-season all weather sustainability with Truma Combi blown air heating system

Phoenix+ now has a six-strong range, so there's plenty of choice to meet your needs – and it makes joining the Bailey family more accessible than ever.

With a new look, inside and out, Phoenix+ is spacious, comfortable and well-equipped with practical design features and a touch of luxury, all in a robust and lightweight four-season package. Wherever you choose to make your holiday, Phoenix+ is the perfect base anywhere and everywhere.

Key features


- 1 New ambient lighting in front corners
- 2 Vertical front skylight
- 3 New 'Chesham' soft furnishings with co-ordinating curtains and two scatter cushions
- 4 New Bailey 'Light Oak' furniture finish
- 5 Two-drawer front chest with slide out occasional table and soft close drawers
- **New** low level storage cupboard beneath front chest





- 8 **New** dual finish Italian design overhead curved locker doors with 'canvas' textured contrasting stripe and overlocker LED lighting
- 9 Bespoke caravan bedding sets to co-ordinate with caravan soft furnishings (cost option)

























2 USB sockets in directional spotlights

- 3 New 'Hazelnut' loose fit drop in carpets
- 4 Full width washroom mirror (model specific)
- 5 White gloss shower cubicle with bi-fold partition door and integral lighting
- 6 New branded DAB radio with USB connection point and Bluetooth capability
- 7 New kitchen plate rack
- 8 New stainless steel round kitchen sink with concealed fixings, mixer tap and drainer



10 Drop down hob cover worktop

11 Thetford hob with four gas burners

12 New 700 watt Dometic microwave oven with non-moving ceramic hot plate

13 Truma user-friendly digital control panel with adjustable fan and water boost functions

New 'Dove Grey' and 'Polar White' Alu-Tech Bodyshell

15 New 'Phoenix+' graphics scheme

16 New design 'Silver' finish 14" TUV tested alloy wheels









∂PHOENIX[†]

Specification





























Exclusive Phoenix+ features

- New high performance GRP skinned 'Dove Grey' and 'Polar White' Alu-Tech Bodyshell
- **New** 'Phoenix+' graphics scheme
- New design 'Silver' finish 14" TUV tested alloy wheels
- New Bailey 'Light Oak' furniture finish
- **New** dual finish Italian design overhead curved locker doors with 'canvas' textured contrasting stripe
- **New** ambient lighting in front corners
- New low level storage cupboard beneath front chest
- New stainless steel round kitchen sink with concealed fixings, mixer tap and drainer
- New kitchen plate rack and cutlery tray
- New 700 watt Dometic microwave oven with non-moving ceramic hot plate
- New wall mounted kitchen worktop upstand in 'Nordic stone' finish
- New standard 'Chesham' soft furnishings with co-ordinating curtains and two scatter cushions
- New 'Hazelnut' loose fit carpet including washroom carpet
- New branded DAB radio with USB connection point and Bluetooth capability

Exterior features

- AL-KO one-piece galvanised steel chassis, braking system and running gear
- Flush-fit front and rear impact resistant bumper with integral grab handles and step up A-frame fairing
- Aerodynamically profiled double glazed Polyplastic opening vertical front skylight and windows throughout
- Vertical front skylight surround with integral task lighting
- Remis pleated flyscreen and blinds to vertical skylight and front windows
- Remis cassette flyscreen and blinds to principal windows
- Midi and mini Heki rooflights located throughout the habitation area
- Hartal GRP skin two part large aperture exterior door with coat hook and Hartal pleated full length flyscreen
- Easy access exterior storage locker

Living room

- Premium quality, domestic style fixtures and fittings in polished chrome finish
- 'Nordic Stone' finish freestanding table with dedicated storage
- 2-drawer front chest with slide out occasional table and soft close drawers
- Beech slat seat bases with sprung hinged tops for extra comfort and ease of access
- Conventional cushion construction with fully sprung knee rolled base cushions and square back rests featuring premium quality fabrics
- Silver finish interior grab handle for ease of access in and out of the caravan

Entertainment

- Status 570 telescopic directional digital television aerial
- Up to two TV stations with 230v, 12v and one aerial socket
- Branded dual cone stereo speakers for superior sound quality
- Pre-wired for WiFi (Retailer fit)

Bedroom

- Beech slat bed bases with sprung hinged tops for extra comfort and ease of access
- Fixed double beds with aluminium frames and gas strut assisted opening mechanism (model specific)
- Superior foam fixed bed mattress construction (model specific)
- Padded headboards in fixed beds (model specific)

Kitchen features

- 'Nordic Stone' kitchen worktop laminate
- Drop down hob cover worktop in matching 'Nordic Stone' finish
- Dometic 98 litre refrigerator and 12 litre freezer with electronic ignition
- Thetford 'K-Series' combined oven, grill and hob with electronic ignition and flame failure device
- Thetford hob with four gas burners

Bathroom features

- 'Nordic Stone' washroom worktop laminate
- White gloss shower cubicle with bi-fold partition door and integral lighting
- Bathroom storage cupboard
- Full width washroom mirror (model specific)
- · Washroom hand basin and mixer tab
- Thetford C-260 cassette toilet with integrated header tank (model specific)
- Built in Thetford C-260 cassette toilet with remote header tank (model specific)

Electrical

- 12v internal lighting system including LED down-lighters and directional spotlights
- 230v power supply with up to five interior sockets
- Two USB sockets in directional spotlights

Heating and plumbing

- Truma Combi 2 heating system, combined water and room heating with dual fuel 2kw gas and 1.8kw electric power sources
- Truma user friendly digital control panel with adjustable fan and water boost functions
- Dual fuel 2kw gas and 1.8kw electric power sources
- Whale high flow submersible pump

Safety and security

- AL-KO AKS 3004 stabiliser
- WSL individually laser balanced wheels fitted with 'Security' tyres and anti-tamper WSL safety bolts
- Interior floor mounted wheel and tyre

Warranty

- Supplied with a six-year transferable bodyshell integrity warranty and a three-year transferable manufacturer's warranty*
- Four-year transferable extension to bodyshell integrity warranty (making ten years in total) and/or three-year transferable extension to manufacturer's warranty (making six years in total) available as cost options*

Optional extras

- AL-KO ATC trailer control system (factory fit)
- Truma iNet system (retailer fit)
- Bespoke caravan bedding sets to co-ordinate with caravan soft furnishings (model specific)

*Terms and conditions apply.
Please visit baileyofbristol.co.uk/warranties-servicing for more information.











2 †











5.841m/19'2"

7.369m/24'2"

2.212m/7'3"

2.624m/8'7"

1.960m/6'5"

120	1	

440	4 🛉
-----	-----

Internal Length

Shipping Length

Overall Width

Overall Height

Bed Sizes

644

640

650

Internal Length

Shipping Length

Overall Width

Overall Height

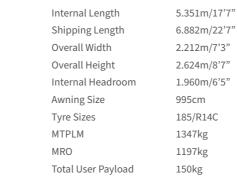
Internal Headroom



PHOL		

Internal Length	4.032m/13'2
Shipping Length	5.564m/18'3
Overall Width	2.212m/7'3"
Overall Height	2.624m/8'7"
Internal Headroom	1.960m/6'5"
Awning Size	857cm
Tyre Sizes	195/70R14
MTPLM	1146kg
MRO	1029kg
Total User Payload	117kg

4.032m/13'2"
5.564m/18'3"
2.212m/7'3"
2.624m/8'7"
1.960m/6'5"
857cm
195/70R14
1146kg
1029kg
117kg

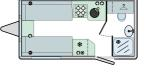






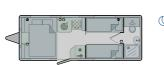










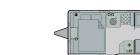


4 🛉



1.88m x 1.40m/6'2" x 4'7"





Bed Sizes

ront Double	1.88m x 1.47
Front N/S Single	1.88m x 0.64
ront O/S Single	1.88m x 0.64

17m/6'2" x 4'10" 64m/6'2" x 2'1" 64m/6'2" x 2'1"

Bed Sizes

Front Double	1.88m x 1.10m/6'2" x 3'7"
Front N/S Single	1.50m x 0.64m/4'11" x 2'1"
Front O/S Single	1.50m x 0.64m/4'11" x 2'1"
Rear Fixed Double	1.90m x 1.32m/6'3" x 4'4"

Front Double	1.88m x 1.40m/6'2" x 4'7"
Front N/S Single	1.81m x 0.64m/5'11" x 2'1"
Front O/S Single	1.81m x 0.64m/5'11" x 2'1"
Rear N/S Fixed Single	1.90m x 0.69m/6'3" x 2'3"
Rear O/S Fixed Single	1.90m x 0.69m/6'3" x 2'3"

Bed Sizes Front Double

31m x 0.64m/5'11" x 2'1"	Fr
31m x 0.64m/5'11" x 2'1"	Fr
00m x 0.69m/6'3" x 2'3"	Re
0m x 0.69m/6'3" x 2'3"	

ront N/S Single	1.81m x 0.64m/5'11" x 2'1"
ront O/S Single	1.81m x 0.64m/5'11" x 2'1"
ear Fixed Double	1.89m x 1.39m/6'2" x 4'7"

Bed Sizes

Front Double	1.88m x 1.40m/6'2" x 4'7"
Front N/S Single	1.81m x 0.64m/5'11" x 2'1
Front O/S Single	1.81m x 0.64m/5'11" x 2'1
Rear Fixed Double	1.89m x 1.39m/6'2" x 4'7"



Bed Sizes

Front Double	1.88m x 1.40m/6'2" x 4'7"
Front N/S Single	1.81m x 0.64m/5'11" x 2'1
Front O/S Single	1.81m x 0.64m/5'11" x 2'1
Rear N/S Single	1.88m x 0.69m/6'2" x 2'3"
Rear O/S Fixed Bunks	1.86m x 0.66m/6'1" x 2'2"

A tolerance in the MRO has been allowed for in the calculations of Payload Margins. The awning length measurement shown is to be interpreted as a guide only and an enquiry should be made to individual awning manufacturers as to the correct size. Bed sizes are measured at the widest point of the bed.







Get to know Discovery

Dare to be different, with the agile, eye-catching Discovery range. The contemporary styling and ingenious use of space make a Discovery the perfect partner to every adventure.

3 Models

2-4 Berths


- improved aerodynamics
- AL-KO stabiliser hitch and TUV tested alloy wheels for added stability
- Four-season all weather sustainability with Truma Combi blown air heating system

Favourite facts

Compact & confident

Discovery takes adventuring to a whole new place. Its size means flexibility and get-up-and-go are built in: Discovery is ready to hit the road whenever you are.

Step inside and a compact exterior reveals a spacious interior. Across three models, contemporary styling blends seamlessly with practical design features, from innovative use of space and all-weather versatility, to premium fixtures and furnishings, and the Bailey signature vertical opening front skylight. And with a host of accessories to enhance Discovery even further, a new world of adventure awaits.

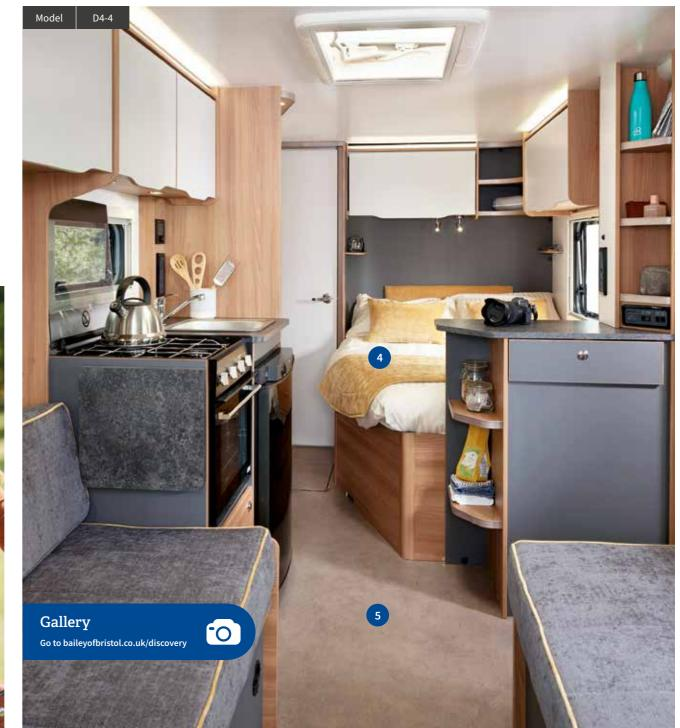





Key features

- Opening vertical front skylight
- 2 'Lana Grey' matt overhead locker doors with contrast edging and over-locker LED lighting
- 3 'Java' soft furnishings with two square scatter cushions
- 4 Bespoke caravan bedding sets to co-ordinate with caravan soft furnishings (model specific)
- 5 Textured finish durable floor vinyl





DISCOVERY



1 'Granite Stone' fully lined shower cubicle with bi-fold partition shower door (model specific)

2 Superior foam fixed bed mattress construction
















- 3 Drop down kitchen worktop extension
- 4 Stainless steel square kitchen sink with mixer tap
- 5 Thetford Triplex combination oven and grill with three gas burner hob
- 6 Dometic 103 litre refrigerator and 12 litre freezer
- 7 'Nordic Stone' finish wall-mounted rear lounge table (model specific)
- 8 Bathroom storage cupboard

DISCOVERY









5 Graphite finish 14" TUV tested alloy wheels

7 Sprung base cushions

6 Ambient lighting in front corner


















- 8 Remis pleated flyscreen and blinds
- 9 Extended A-Frame suitable for additional 11 Truma user-friendly digital control optional storage solutions
- 10 Opening vertical front skylight
 - panel with adjustable fan and water boost functions



Go to baileyofbristol.co.uk/find-a-retailer

baileyofbristol.co.uk

1 Fold down occasional table

2 Front corner wall-mounted

3 Wrap-around graphics scheme

4 Overhead locker with split level storage

storage pouches

DISCOVERY

Specification





























Exterior features

- High performance GRP skinned duo-tone 'Polar White' and 'Dove Grey' Alu-Tech bodyshell (Go to page 4 to find out more about our patented construction)
- AL-KO one-piece galvanised steel chassis, braking system and running gear
- Flush fit front and rear impact resistant bumpers with grab handles
- Extended A-Frame suitable for additional optional storage solutions
- 'Graphite' finish 14" TUV tested alloy wheels
- Aerodynamically profiled double glazed Polyplastic opening vertical front skylight and windows throughout
- Remis two-part pleated flyscreen and blind to vertical skylight and Remis pleated flyscreen and blinds to principal windows
- Midi Heki roof light in main habitation area
- Hartal GRP skin two-part large aperture exterior door with coat hook and Hartal pleated full length flyscreen
- Easy access exterior storage lockers
- Wrap-around graphics scheme

Living room

- Bailey 'Mendip Ash', 'Lana Grey' and 'Anthracite' furniture finishes
- 'Lana Grey' matt overhead locker doors with contrast edging and over-locker LED lighting
- Premium quality, domestic style fixtures and fittings in polished chrome finish
- 'Nordic Stone' finish freestanding table with dedicated storage
- 'Nordic Stone' finish wall mounted rear lounge table (model specific)
- Fold down occasional table
- Beech slat seat bases with sprung hinged tops for extra comfort and ease of access
- Upholstery featuring premium quality fabrics, sprung base cushions and foam back rests
- 'Java' soft furnishings with two square scatter cushions
- Front corner wall-mounted storage pouches

Entertainment

- Status 570 telescopic directional digital television aerial
- One TV station with 230v, 12v and one aerial socket
- Pre-wired for WiFi (Retailer fit)

Bedroom

- Beech slat bed bases with sprung hinged tops for extra comfort and ease of access (model specific)
- Fixed double beds with aluminium frames and gas strut assisted opening mechanism (model specific)
- Superior foam fixed bed mattress construction (model specific)

Kitchen features

- 'Nordic Stone' kitchen worktop laminate
- Drop down kitchen worktop extension
- Stainless steel square kitchen sink with mixer tap
- Dometic 103 litre refrigerator and 12 litre freezer with electronic ignition
- Thetford Triplex combination oven and grill with three gas burner hob

Bathroom features

- Roof light located in washroom
- 'Nordic Stone' washroom worktop laminate (model specific)
- 'Granite Stone' fully lined shower cubicle with bi-fold partition shower door (model specific)
- 'Granite Stone' fully lined shower wet room with partition curtain (model specific)
- Bathroom storage cupboard
- Washroom hand basin and mixer tap with integrated storage (model specific)
- Thetford C-260 cassette toilet with integrated header tank

Electrical

- 12v internal lighting system including LED down-lighters and directional spotlights
- 230v power supply with up to four interior sockets
- Two USB sockets in directional spotlights

Heating and plumbing

- Truma Combi two heating system, combined water and room heating with dual fuel 2kw gas and 1.8kw electric power sources
- Truma user-friendly digital control panel with adjustable fan and water boost functions
- Truma Ultraflow submersible pump

Safety and security

- AL-KO AKS 3004 stabiliser
- WSL individually laser balanced wheels fitted with 'Security' tyres and anti-tamper WSL safety bolts
- Interior floor-mounted spare wheel and tyre (steel wheel)

Warranty

- Supplied with a six-year transferable bodyshell integrity warranty and a three-year transferable manufacturer's components warranty*
- Four-year transferable extension to bodyshell integrity warranty (making ten years in total) and/or three-year transferable extension to manufacturer's warranty (making six years in total) available as cost options*

Optional extras

- Truma iNet system (Retailer fit)
- Bespoke caravan bedding sets to co-ordinate with caravan soft furnishings (model specific)

Accessories

- Exclusive PRIMA storage box fitted to front A-Frame
- · Thule bike rack fitted to front A-Frame
- 'Willow Grey' Split section loose fit drop in carpet

*Terms and conditions apply.
Please visit baileyofbristol.co.uk/warranties-servicing for more information.



baileyofbristol.co.uk

72









4.354m/14'3"

6.112m/20'1"

2.228m/7'4"

2.605m/8'7"

1.960m/6'5"

1056cm

185/R14C

1082kg

946kg

136kg



D4-2

Internal Length

Shipping Length

Overall Width

Overall Height

Awning Size

Bed Sizes

Front Double

Front N/S Single

Front O/S Single

Internal Headroom

Total User Payload

2

3.866m/12'8"

5.615m/18'5"

2.228m/7'4"

2.605m/8'7"

1.960m/6'5"

1004cm

185/R14C

1.88m x 1.72m/6'2" x 5'8"

2.00m x 0.64m/6'7" x 2'1"

2.00m x 0.64m/6'7" x 2'1"

884kg

D	4-	. <	

Internal Length

Overall Width

Overall Height

Awning Size

Tyre Sizes

MTPLM

MRO

Internal Headroom

Total User Payload

Shipping Length

	D	4-

)4-4

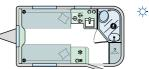
D4-4	4 T

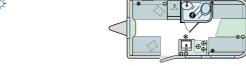
Internal Length	5.398m/17'9"
Shipping Length	7.141m/23'5"
Overall Width	2.228m/7'4"

2.605m/8'7" Overall Height Internal Headroom 1.960m/6'5"

Awning Size 1156cm Tyre Sizes 185/R14C MTPLM 1206kg

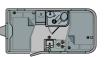
1059kg Total User Payload











Bed Sizes

Front Single	1.88m x 0.92m/6'2" x 3'0
Rear Double	1.98m x 1.22m/6'6" x 4'0



Bed Sizes

Front Double	1.88m x 1.37m/6'2" x 4'6"
Front N/S Single	1.65m x 0.64m/5'5" x 2'1"
Front O/S Single	1.65m x 0.64m/5'5" x 2'1"
Rear Fixed Double	1.86m x 1.32m/6'1" x 4'4"

A tolerance in the MRO has been allowed for in the calculations of Payload Margins. The awning length measurement shown is to be interpreted as a guide only and an enquiry should be made to individual awning manufacturers as to the correct size. Bed sizes are measured at the widest point of the bed.



Compare Discovery online Go to baileyofbristol.co.uk/compare-discovery







The home of Bailey Parts

Exceptional aftersales and accessories

Once you're the proud owner of a Bailey caravan, we want you to get the very best out of it. So, whether you're adding some finishing touches to really make it your own or tracking down a tricky-to-find part, the PRIMA team of caravanners, campers and outdoor enthusiasts is here to help – and proud to offer you exceptional aftersales service.

With over 25,000 products, the PRIMA online shop has everything you need. Search by vehicle make and model, and browse our expanded category range. In-stock items are dispatched with thousands of original parts available to order.

We look forward to helping you 'Go Bailey'.











25,000+











Where to buy your Bailey

The next step is to find out a little bit more. We have a network of approved Retailers across the country, who we choose to work with because of their expertise. And, like us, they love to get out there and Go Bailey! themselves.

Once you've found your Retailer, you can explore the ranges and models first-hand, along with pre-owned Bailey caravans,* and find out which one is 'the one'. The Retailer will be on-hand to guide you through your decision and will be happy to talk through finance options, if you need them.

The Bailey warranty

Your new Bailey comes with the peace of mind of our manufacturer's warranty. Your caravan's bodyshell is covered with a six-year integrity warranty, while other parts and components are covered for up to three years.**







Once you're out on the road with your Bailey, you're already part of an exclusive club. So why not go one step further and join the real thing?

The Bailey Owners Club is here to help you get the most from your Bailey caravan or motorhome. Completely independent from Bailey of Bristol, there are members all over the world – and there's even a 'Little Bees' club for younger caravanners.

Membership is full of benefits. You'll be invited to weekend events and rallies across the UK, often at exclusive venues, while enjoying discounts on longer holidays in the UK and abroad – as well as online discounts at PRIMA Leisure, of course. You'll even have the chance to come and tour the Bailey factory, and meet the people behind Bailey.



^{*}Subject to availability.

^{**}Terms and conditions apply. Please refer to baileyofbristol.co.uk for more details.



Join our community









baileyofbristol.co.uk



This brochure does not constitute an offer by Bailey Caravans Ltd (Bailey). Bailey reserves the right to alter specifications and prices as market and supply conditions demand. Your Bailey Retailer will confirm all specification details prior to you making your purchasing decision. E. & O. E. Bailey Retailers sell our products of their own choice and not as agents of Bailey. Accordingly they have no authority to bind Bailey or to make any representation or undertaking whatsoever on behalf of Bailey. All household items illustrated in this brochure are used to enhance photography and are for display purposes only. They are not supplied with your touring caravan. Photographic colour reproduction is subject to the limitations of the production process. Printed February 2022.

Designed and produced by: saintnicks

Photography: Alan Bond, assisted by Henry Howard.

Photography locations:

Alicanto Grande: Cheddar Mendip Heights Camping and Caravanning Club Site
www.campingandcaravanningclub.co.uk
Pegasus Grande SE: Southfield Farm CL, Malmesbury,
Wiltshire www.southfieldfarm.co.uk
Unicorn: Little Meadow Campsite, Watermouth,
Ilfracombe, Devon www.littlemeadow.co.uk
Phoenix+: Leigh Court, Abbots Leigh, Bristol
www.leighcourt.co.uk, and Clevedon Beach
Discovery: Back of Beyond Touring Park,
Saint Leonards, East Dorset
www.backofbeyondtouringpark.co.uk